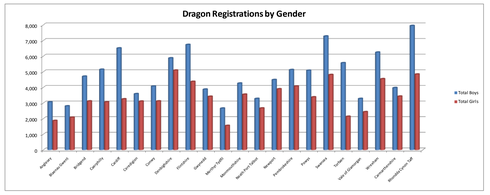
Dragon Registrations by Gender
8,000
7,000
6,000
5,000
4,000
3,000
2,000
1,000
0
Anglesey
Blaenau Gwent
Bridgend
Caerphilly
Cardiff
Carmarthenshire
Ceredigion
Conwy
Denbighshire
Flintshire
Gwynedd
Merthyr Tydfil
Monmouthshire
Neath Port Talbot
Newport
Pembrokeshire
Powys
Rhondda Cynon Taf
Swansea
Torfaen
Vale of Glamorgan
Wrexham
Bro Morgannwg
Rhondda Cynon Taf
Total Boys
Total Girls

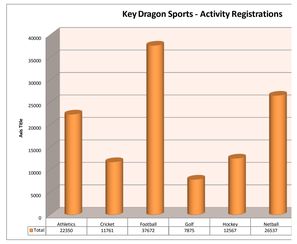
Key Dragon Sports - Activity Registrations
Axis Title
40000
35000
30000
25000
20000
15000
10000
5000
0
Athletics
Cricket
Football
Golf
Hockey
Netball
Total
22150
11761
37672
7875
12567
26537

Registrations by Region
North Wales
South East Wales
South West Wales

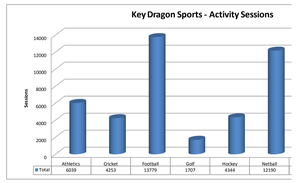
Key Dragon Sports - Activity Sessions
Sessions
14000
12000
10000
8000
6000
4000
2000
0
Athletics
Cricket
Football
Golf
Hockey
Netball
Total
6039
4253
13779
1707
4344
12190

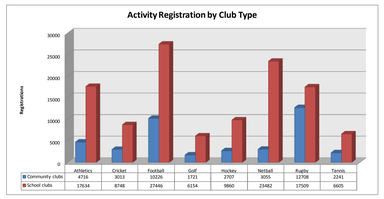
Activity Registration by Club Type
Registrations
30000
25000
20000
15000
10000
5000
0
Athletics
Cricket
Football
Golf
Hockey
Netball
Rugby
Tennis
Community clubs
4716
3013
10226
1721
2707
3055
12708
2241
School clubs
17634
8748
27446
6154
9860
23482
17509
6605

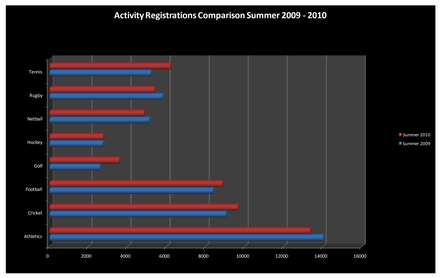
Activity Registrations Comparison Summer 2009 - 2010
Tennis
Rugby
Netball
Hockey
Golf
Football
Cricket
Athletics
0
2000
4000
6000
8000
10000
12000
14000
16000
Summer 2010
Summer 2009

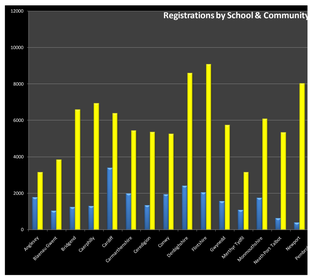
Registrations by School & Community
12000
10000
8000
6000
4000
2000
0
Anglesey
Blaenau Gwent
Bridgend
Caerphilly
Cardiff
Carmarthenshire
Ceredigion
Conwy
Denbighshire
Flintshire
Gwynedd
Merthyr Tydfil
Monmouthshire
Neath Port Talbot
Newport
Powys

Dragon Sport Registrations 2009-10

Dragon Sport Registrations (All Clubs)

Term (Multiple Items)

LA	Values Total Sessions	Boys Registrations	Girls Registrations	Total Registrations	Boys X5	Girls X5	No Ethnic Background	No of Disabled	% Boys	% Girls
Anglesey	2,186	3064	1871	4935	2564	1487	83	17	62.09%	37.91%
Blaenau Gwent	2,012	2806	2081	4887	2173	1613	41	15	57.42%	42.58%
Bridgend	3,024	4706	3120	7826	3931	2694	204	217	60.13%	39.87%
Caerphilly	3,500	5149	3063	8212	4031	2251	264	52	62.70%	37.30%
Cardiff	3,669	6513	3255	9768	5893	2690	1113	157	66.68%	33.32%
Carmarthenshire	3,384	3974	3429	7403	3556	3039	0	0	53.68%	46.32%
Ceredigion	2,432	3586	3110	6696	3302	2855	306	326	53.55%	46.45%
Conwy	2,423	4071	3120	7191	3577	2781	121	50	56.61%	43.39%
Denbighshire	4,201	5878	5095	10973	5615	4643	153	181	53.57%	46.43%
Flintshire	4,066	6735	4372	11107	5338	3440	70	18	60.64%	39.36%
Gwynedd	3,076	3878	3418	7296	3458	3005	140	21	53.15%	46.85%
Merthyr Tydfil	1,447	2662	1553	4215	2059	1106	83	67	63.16%	36.84%
Monmouthshire	2,293	4263	3552	7815	4210	3527	105	12	54.55%	45.45%
Neath Port Talbot	2,361	3282	2671	5953	2742	2252	115	304	55.13%	44.87%
Newport	2,178	4489	3897	8386	3833	3313	557	47	53.53%	46.47%
Pembrokeshire	3,039	5128	4077	9205	4583	3712	108	476	55.71%	44.29%
Powys	3,002	5085	3381	8466	4087	2764	426	506	60.06%	39.94%
Rhondda Cynon Taff	5,240	7948	4842	12790	7095	4205	176	477	62.14%	37.86%
Swansea	4,071	7276	4810	12086	6380	4197	800	255	60.20%	39.80%
Torfaen	2,453	5567	2138	7705	5076	2044	237	65	72.25%	27.75%
Vale of Glamorgan	2,939	3280	2432	5712	3169	2296	31	110	57.42%	42.58%
Wrexham	3,190	6247	4544	10791	5045	3777	243	7	57.89%	42.11%
Grand Total	**66,186**	**105,587**	**73,831**	**179,418**	**91,717**	**63,691**	**5,376**	**3,380**	**58.85%**	**41.15%**

Dragon Sport Registrations last 3 terms

Term (Multiple Items)

LA	Values Total Boys	Total Girls	Registrations
Anglesey	3064	1871	**4935**
Blaenau Gwent	2806	2081	**4887**
Bridgend	4706	3120	**7826**
Caerphilly	5149	3063	**8212**
Cardiff	6513	3255	**9768**
Ceredigion	3586	3110	**6696**
Conwy	4071	3120	**7191**
Denbighshire	5878	5095	**10973**
Flintshire	6735	4372	**11107**
Gwynedd	3878	3418	**7296**
Merthyr Tydfil	2662	1553	**4215**
Monmouthshire	4263	3552	**7815**
Neath Port Talbot	3282	2671	**5953**
Newport	4489	3897	**8386**
Pembrokeshire	5128	4077	**9205**
Powys	5085	3381	**8466**
Swansea	7276	4810	**12086**
Torfaen	5567	2138	**7705**
Vale of Glamorgan	3280	2432	**5712**
Wrexham	6247	4544	**10791**
Carmarthenshire	3974	3429	**7403**
Rhondda Cynon Taff	7948	4842	**12790**
Grand Total	**105587**	**73831**	**179418**

Dragon Sport Registrations by Gender

Term (Multiple Items)

LA	Registrations Total Boys	Total Girls
Anglesey	3,064	1871
Blaenau Gwent	2,806	2081
Bridgend	4,706	3120
Caerphilly	5,149	3063
Cardiff	6,513	3255
Ceredigion	3,586	3110
Conwy	4,071	3120
Denbighshire	5,878	5095
Flintshire	6,735	4372
Gwynedd	3,878	3418
Merthyr Tydfil	2,662	1553
Monmouthshire	4,263	3552
Neath Port Talbot	3,282	2671
Newport	4,489	3897
Pembrokeshire	5,128	4077
Powys	5,085	3381
Swansea	7,276	4810
Torfaen	5,567	2138
Vale of Glamorgan	3,280	2432
Wrexham	6,247	4544
Carmarthenshire	3,974	3429
Rhondda Cynon Taff	7,948	4842
Grand Total	105,587	73831

Dragon Sport Registrations by Region

Term (Multiple Items)

Region	Registrations
North Wales	52293
South East Wales	85782
South West Wales	41343
Grand Total	**179,418**

Dragon Sport Club Registration Totals

Term	(Multiple Items)

LA	Club Type	Values Total Boys	Total Girls	Total Registrations	Total Sessions	Ethnic Background	No of Disabled
Anglesey	Community clubs	1337	426	1763	496	47	8
	School clubs	1727	1445	3172	1690	36	9
Anglesey Total		**3064**	**1871**	**4935**	**2186**	**83**	**17**
Blaenau Gwent	Community clubs	625	404	1029	519	4	1
	School clubs	2181	1677	3858	1493	37	14
Blaenau Gwent Total		**2806**	**2081**	**4887**	**2012**	**41**	**15**
Bridgend	Community clubs	878	348	1226	391	69	154
	School clubs	3828	2772	6600	2633	135	63
Bridgend Total		**4706**	**3120**	**7826**	**3024**	**204**	**217**
Caerphilly	Community clubs	1021	261	1282	566	4	34
	School clubs	4128	2802	6930	2934	260	18
Caerphilly Total		**5149**	**3063**	**8212**	**3500**	**264**	**52**
Cardiff	Community clubs	2952	423	3375	1309	71	75
	School clubs	3561	2832	6393	2360	1042	82
Cardiff Total		**6513**	**3255**	**9768**	**3669**	**1113**	**157**
Ceredigion	Community clubs	837	487	1324	610	1	260
	School clubs	2749	2623	5372	1822	305	66
Ceredigion Total		**3586**	**3110**	**6696**	**2432**	**306**	**326**
Conwy	Community clubs	1265	673	1938	501	25	0
	School clubs	2806	2447	5253	1922	96	50
Conwy Total		**4071**	**3120**	**7191**	**2423**	**121**	**50**
Denbighshire	Community clubs	1079	1315	2394	820	54	7
	School clubs	4799	3780	8579	3381	99	174
Denbighshire Total		**5878**	**5095**	**10973**	**4201**	**153**	**181**
Flintshire	Community clubs	1365	660	2025	697	6	2
	School clubs	5370	3712	9082	3369	64	16
Flintshire Total		**6735**	**4372**	**11107**	**4066**	**70**	**18**
Gwynedd	Community clubs	845	700	1545	386	12	7
	School clubs	3033	2718	5751	2690	128	14
Gwynedd Total		**3878**	**3418**	**7296**	**3076**	**140**	**21**
Merthyr Tydfil	Community clubs	751	307	1058	319	15	3
	School clubs	1911	1246	3157	1128	68	64
Merthyr Tydfil Total		**2662**	**1553**	**4215**	**1447**	**83**	**67**
Monmouthshire	Community clubs	1012	717	1729	545	56	12
	School clubs	3251	2835	6086	1748	49	0
Monmouthshire Total		**4263**	**3552**	**7815**	**2293**	**105**	**12**
Neath Port Talbot	Community clubs	430	179	609	271	0	1
	School clubs	2852	2492	5344	2090	115	303
Neath Port Talbot Total		**3282**	**2671**	**5953**	**2361**	**115**	**304**
Newport	Community clubs	223	145	368	102	30	5
	School clubs	4266	3752	8018	2076	527	42
Newport Total		**4489**	**3897**	**8386**	**2178**	**557**	**47**
Pembrokeshire	Community clubs	1397	831	2228	772	9	0
	School clubs	3731	3246	6977	2267	99	476
Pembrokeshire Total		**5128**	**4077**	**9205**	**3039**	**108**	**476**
Powys	Community clubs	1358	446	1804	499	291	425
	School clubs	3727	2935	6662	2503	135	81
Powys Total		**5085**	**3381**	**8466**	**3002**	**426**	**506**
Swansea	Community clubs	3608	2020	5628	1059	306	185
	School clubs	3668	2790	6458	3012	494	70
Swansea Total		**7276**	**4810**	**12086**	**4071**	**800**	**255**
Torfaen	Community clubs	3904	851	4755	1243	137	53
	School clubs	1663	1287	2950	1210	100	12
Torfaen Total		**5567**	**2138**	**7705**	**2453**	**237**	**65**
Vale of Glamorgan	Community clubs	1110	791	1901	1100	0	39
	School clubs	2170	1641	3811	1839	31	71
Vale of Glamorgan Total		**3280**	**2432**	**5712**	**2939**	**31**	**110**
Wrexham	Community clubs	481	185	666	137	10	0
	School clubs	5766	4359	10125	3053	233	7
Wrexham Total		**6247**	**4544**	**10791**	**3190**	**243**	**7**
Carmarthenshire	Community clubs	1064	904	1968	1377	0	0
	School clubs	2910	2525	5435	2007	0	0
Carmarthenshire Total		**3974**	**3429**	**7403**	**3384**	**0**	**0**
Rhondda Cynon Taff	Community clubs	2749	992	3741	1764	30	35
	School clubs	5199	3850	9049	3476	146	442
Rhondda Cynon Taff Total		**7948**	**4842**	**12790**	**5240**	**176**	**477**
Grand Total		**105,587**	**73,831**	**179,418**	**66,186**	**5,376**	**3,380**

Overall Club Analysis

Term	(Multiple Items)

Club Type	Values Total Boys	Total Girls	Total Registrations	Boys X5	Girls X5	Total Sessions	Ethnic Background	No of Disabled
Community clubs	30291	14065	44356	27694	12724	15483	1177	1306
School clubs	75296	59766	135062	64023	50967	50703	4199	2074
Grand Total	**105587**	**73831**	**179418**	**91717**	**63691**	**66186**	**5376**	**3380**

Dragon Sport Total Registrations by Club 2009-10

LA Dragon Sport Club Registrations & Sessions

Term	(Multiple Items)

LA	Values Sessions	Boys	Girls	Total Registrations
Anglesey	**2186**	**3064**	**1871**	**4935**
(Other...)	318	965	227	1192
Amlwch Junior FC	37	80	14	94
Amlwch Junior School	34	40	19	59
Anglesey Aluminium Cricket Club	43	74	36	110
Beaumaris	35	33	27	60
Bodedern Jun Sch	32	38	42	80
Bodffordd JS	8	10	4	14
Bodorgan	48	25	24	49
Bryngwran	66	36	23	59
Brynsiencyn	24	21	11	32
Caergeiliog	30	26	35	61
Carreglefn	9	7	3	10
Cemaes	27	20	28	48
Corn Hir	63	90	90	180
Cylch Y Garn, Llanrhuddlad	30	16	20	36
Esceifiog, Gaerwen	34	43	23	66
Ffrwd Win, Llanfaethlu	8	8	6	14
Goronwy Owen, Benllech	43	62	64	126
Henblas	33	43	23	66
Kingsland	34	26	33	59
Llaingoch	66	65	45	110
Llanbedrgoch	9	8	9	17
Llanddeusant	32	16	12	28
Llanddona	26	24	23	47
Llandegfan	54	43	39	82
Llanfachraeth	25	40	51	91
Llanfairpwll	63	90	73	163
Llanfawr School	157	105	60	165
Llangaffo	21	14	11	25
Llangefni Cricket Club	4	70	45	115
Llangoed	56	57	31	88
Llannerchymedd	27	27	35	62
Llannerchymedd after school club	12	12	14	26
Menai Bridge	39	53	40	93
Menai Bridge CC	50	54	16	70
Moelfre	31	37	31	68
Morswyn	49	47	41	88
Newborough	36	21	21	42
Parc y Bont	18	18	22	40
Pencarnisiog	27	19	27	46
Pentraeth	32	38	17	55
Penysarn	34	51	45	96
Rhoscolyn	29	30	24	54

Dragon Sport Total Registrations by Club 2009-10

Rhosneigr	24	28	29	57
Rhosybol	35	45	28	73
St Marys	37	64	78	142
Talwrn	24	29	23	52
Thomas Ellis	25	26	17	43
Tywyn	36	35	27	62
Valley	24	20	19	39
Y Fridd, Gwalchmai	20	19	26	45
Y Graig	33	59	36	95
Y Parc	43	55	30	85
Ynys Môn Athletics club	32	82	74	156
Blaenau Gwent	**2012**	**2806**	**2081**	**4887**
(Other...)	53	60	85	145
Abertillery CC	22	31	0	31
Abertillery LC	18	0	42	42
Abertillery PS	73	117	117	234
Abertillery RFC	25	48	1	49
All Saints PS	50	78	83	161
Beaufort Hill	86	73	49	122
Blaentillery	44	28	30	58
Blaenycwm	56	75	110	185
Briery Hill	45	38	23	61
Bryn Bach PS	10	29	23	52
Bryngwyn PS	69	147	79	226
Brynmawr CC	16	37	0	37
Brynmawr RC	80	121	48	169
Coed y Garn	76	146	75	221
Cwm	67	150	70	220
Deighton	10	3	11	14
Ebbw Vale CC	46	65	1	66
Ebbw Vale LC	24	0	42	42
Georgetown	70	122	67	189
Glanhowy PS	23	21	24	45
Glyncoed	81	103	86	189
Nantyglo LC	33	0	62	62
Pontygof PS	112	248	209	457
Queen Street	58	58	55	113
Rhos y Fedwen	85	90	75	165
Roseheyworth	27	19	39	58
RTB Ebbw Vale RFC	106	247	0	247
Sofrydd PS	66	81	38	119
St Illtyds	93	167	126	293
St Josephs PS	24	25	40	65
St Marys C in W	32	42	41	83
Tredegar CC	20	34	4	38
Tredegar Netball	96	1	165	166
Tredegar RFC	60	102	2	104
Waunlwyd	27	25	42	67
Willowtown	74	57	35	92
Ysgol Gymraeg Brynmawr	16	39	35	74

Dragon Sport Total Registrations by Club 2009-10

Ystruth PS	39	79	47	126
Bridgend	**3024**	**4706**	**3120**	**7826**
(Other...)	397	822	326	1148
Afon Y Felin PS	85	136	74	210
Archdeacon J Lewis RC School	45	67	35	102
Bettws Boys and Girls Club	80	157	113	270
Betws PS	90	134	116	250
Blaencaerau PS	28	64	22	86
Blaengarw PS	26	26	18	44
Brackla PS	65	96	73	169
Broadlands PS	39	70	45	115
Bryncethin PS	44	181	25	206
Brynmenyn PS	33	67	39	106
Bryntirion PS	19	34	33	67
Cefn Cribwr	44	60	67	127
Coety Primary	24	48	69	117
Corneli PS	84	156	51	207
Coychurch PS	76	82	61	143
Croesty PS	85	92	115	207
Cwm Felin PS	60	108	60	168
Ffaldau PS	23	23	58	81
Garth PS	24	15	30	45
Heol Y Cyw	17	28	26	54
Heronsbridge School	42	41	9	50
KPC Youth	34	30	25	55
Litchard Juniors	69	122	82	204
Llangewydd JS	62	99	61	160
Mynydd Cynffig	66	159	122	281
Nantyffyllon PS	64	106	93	199
Nantymoel Primary	98	94	109	203
Newton PS	57	87	43	130
Nottage PS	92	97	68	165
Ogmore Vale PS	30	15	23	38
Oldcastle JS	38	75	20	95
Pencoed Juniors	153	208	105	313
Penybont PS	111	76	92	168
Penyfai C In W PS	32	36	38	74
Plasnewydd PS	67	107	103	210
Porthcawl PS	38	68	34	102
St Marys & St Patricks	44	49	36	85
St Marys RC PS	90	73	71	144
St Roberts RC	61	86	71	157
Tondu PS	31	83	43	126
Trelales PS	70	65	72	137
Tremains Juniors	19	64	39	103
Tynyeheol PS	38	65	52	117
Valley Ravens	22	35	3	38
West Park PS	106	139	117	256
Ysgol Gymraeg Bro Ogwr	27	52	60	112
Ysgol Gynradd Gymraeg Cwm	57	68	49	117

Dragon Sport Total Registrations by Club 2009-10

Ysgol Y Ferch	18	41	24	65
Caerphilly	**3500**	**5149**	**3063**	**8212**
(Other...)	183	194	75	269
Aberbargoed PS	59	57	44	101
Abercarn CC	34	34	9	43
Abercarn PS	23	30	27	57
Abertsswg PS	64	62	55	117
Bedwas PS	93	191	47	238
Blackwood	100	229	81	310
Bryn Primary School	33	68	27	95
Caerphilly Netball	10	0	21	21
Cefn Fforest PS	24	33	56	89
Coed Y Brain PS	20	50	49	99
Crumlin Primary	31	37	55	92
Cwm Gwyddon Primary	67	148	22	170
Cwm Ifor PS	82	90	43	133
Cwmaber JS	30	64	15	79
Cwmcarn PS	20	20	20	40
Cwmfelinfach PS	33	48	67	115
Cwrt Rawlin	81	133	57	190
Deri	40	21	17	38
Derwendeg PS	41	67	42	109
Fleur de Lys Primary	73	59	86	145
Fochrhiw PS	64	99	66	165
Gilfach Fargoed PS	50	48	53	101
Glyngaer PS	36	84	36	120
Graig Y Rhacca Primary	28	29	32	61
Green Hill School	41	37	26	63
Hendre Junior School	9	26	27	53
Hendredenny Park	59	86	43	129
Hendredenny YC	38	159	80	239
Hengoed PS	24	17	30	47
Heolddu Multisports Disability Club	46	29	7	36
Libanus PS	26	26	11	37
Llancaeach PS	27	38	26	64
Lower Rhymney PS	65	88	35	123
Machen PS	34	48	25	73
Maesycwmmer PS	38	31	45	76
Markham PS	91	84	54	138
Nantyparc PS	40	56	54	110
Newbridge RFC	150	269	8	277
Pantside PS	18	35	20	55
Parc PS	51	83	55	138
Pengam PS	117	176	101	277
Penllwyn PS	66	45	64	109
Phillipstown PS	62	137	64	201
Plasyfelin PS	31	38	14	52
Pontllanfraith PS	59	120	80	200
Pontlottyn PS	70	104	87	191
Rhiw Syr Dafydd	7	6	0	6

Dragon Sport Total Registrations by Club 2009-10

Rhydri PS	43	37	18	55
Rhymney RFC	36	119	19	138
Senghenydd RFC	56	203	8	211
St Gwladys Bargoed Primary	74	103	43	146
St Helens PS	34	89	73	162
St James Primary	48	43	17	60
St. Cenydd Hockey Club	19	30	23	53
The Twyn School	22	60	9	69
Tir Y Berth PS	50	53	33	86
Trinant	12	27	21	48
Ty Sign	48	53	57	110
Tynewydd	36	89	121	210
Tynywern PS	41	52	20	72
Upper Rhymney	84	105	61	166
Waunfawr PS	55	81	90	171
White Rose Primary	34	35	27	62
YG Bro Allta	36	32	19	51
YGG Caerffili	23	45	45	90
YGG Castell	19	27	80	107
YGG Gilfach (Bargoed)	10	23	23	46
YGG Ifor Bach	10	18	10	28
YGG Ystrad Mynach	10	6	16	22
Ynysddu PS	94	72	55	127
Ysgol Bro Sannan	13	30	15	45
Ysgol Y Lawnt	45	52	20	72
Ystrad Mynach JS	50	32	61	93
Ystrad Mynach Netball Club	10	0	21	21
Cardiff	**3669**	**6513**	**3255**	**9768**
(Other...)	943	1433	550	1983
Adamsdown PS	80	110	50	160
Allensbank PS	37	44	12	56
Bryn Celyn PS	20	10	2	12
Bryn Deri PS	32	25	24	49
Brynhafod Primary	30	33	22	55
Cardiff Athletic	12	6	3	9
Cardiff Castle Tennis	9	16	14	30
Cefn Onn J & I	16	6	10	16
Channel View LC	26	55	12	67
Coryton PS	36	55	44	99
CRICC RFC	52	186	3	189
Cwrt Yr Ala	40	64	32	96
DS Disability Club	20	43	12	55
Eglwys Newydd	60	113	86	199
Eglwys Wen PS	56	69	74	143
Fairwater Primary	10	31	3	34
Gabalfa Primary School	25	35	39	74
Glamorgan Wanderers	52	80	2	82
Grangetown JS	37	61	27	88
Hawthorn JS	44	72	25	97
Heath Park Golf Club	7	25	7	32

Dragon Sport Total Registrations by Club 2009-10

Heol Hir FC	66	50	0	50
Herbert Thompson	116	258	143	401
Howells Junior School	7	0	55	55
Hywel Dda	54	112	76	188
Kitchener	67	84	55	139
Lansdowne	104	193	129	322
Llandaff North Rugby	52	143	2	145
Llanedeyrn	30	34	20	54
Llanishen RFC	52	185	3	188
Llysfaen	7	0	30	30
Marlborough PS	80	53	71	124
Meadlowlane	16	40	13	53
Millbank PS	29	33	45	78
Moorland J & I	78	80	58	138
Mount Stuart	25	48	37	85
Ninian Park	26	69	7	76
Oakfield J & I	24	9	16	25
Pen Y Bryn	8	8	4	12
Pentrebane JS	32	44	28	72
Pentyrch	40	37	7	44
Pentyrch RFC	52	217	4	221
Radyr PS	24	0	65	65
Rhiwbina RFC	52	260	4	264
Rumney RFC	52	167	0	167
St Bernadettes RC PS	29	0	56	56
St Cadocs	39	70	43	113
St Fagans	27	27	20	47
St Fagans Tennis Club	10	38	14	52
St Francis Junior	25	83	75	158
St Josephs RFC	52	106	2	108
St Mary the Virgin	14	18	12	30
St Marys RC	37	85	53	138
St Monicas PS	15	24	7	31
St Patricks	77	150	91	241
St Pauls	20	45	27	72
St Peters RFC	52	101	0	101
The Cathedral School	48	52	33	85
The Hollies PS	38	31	24	55
Tongwynlais	38	45	26	71
Tredegarville PS	22	43	23	66
Trowbridge J & I	20	59	7	66
Whitchurch HC	43	100	155	255
Willowbrook	55	87	56	143
Windsor Clive	17	37	5	42
Ysgol Mynydd Bychan	21	45	22	67
Ysgol Pencae	16	47	36	83
Ysgol Pwll Coch	96	157	170	327
Ysgol Treganna	39	53	26	79
Ysgol Y Berllan Deg	82	314	347	661
Ceredigion	**2432**	**3586**	**3110**	**6696**

Dragon Sport Total Registrations by Club 2009-10

(Other...)	118	159	229	388
Aberaeron	55	167	172	339
Aberaeron Activ8 Club	37	36	38	74
Aberaeron Cricket Club	39	78	15	93
Aberaeron RFC Juniors	55	92	33	125
Aberbanc	9	9	6	15
Aberporth	18	27	25	52
Aberystwyth Activ8 Club	35	43	26	69
Aberystwyth RFC Juniors	36	48	14	62
Beulah	22	31	23	54
Blaenporth	17	25	22	47
Bronant	36	36	20	56
Capel Cynon	31	42	20	62
Capel Dewi	0	0	0	0
Capel Seion	8	16	11	27
Cardigan	67	116	112	228
Cardigan RFC Juniors	20	14	11	25
Cei Newydd	8	21	24	45
Cenarth	18	26	41	67
Ceredigion Stars Football Club	45	95	25	120
Cilcennin	8	10	12	22
Ciliau Park	5	12	8	20
Coed Y Bryn	16	26	20	46
Craig Yr Wylfa	10	29	31	60
Craig Yr Wylfa (Borth)	46	53	60	113
Cwmpadarn	13	34	36	70
Cwrtnewydd	15	13	14	27
Dihewyd	49	60	45	105
Felinfach	15	28	23	51
Ffynonbedr	38	69	55	124
Glynarthen	24	18	16	34
Gymraeg Aberystwyth	130	170	160	330
Lampeter Activ8 Club	34	19	18	37
Llanafan	22	37	35	72
Llanarth	10	24	19	43
Llandysul	52	101	79	180
Llandysul Cricket Club	37	68	17	85
Llanfarian	12	20	20	40
Llanfihangel Y Creuddyn	12	30	38	68
Llangeitho	15	23	23	46
Llangwyryfon	0	0	0	0
Llangynfelyn	30	41	55	96
Llanilar	73	52	67	119
Llanilar FC	47	93	59	152
Llannon	14	16	12	28
Llanwenog	34	23	22	45
Llanwnnen	27	60	64	124
Llechryd	18	15	24	39
Llechryd TC	20	37	19	56
Lledrod	14	17	23	40

Dragon Sport Total Registrations by Club 2009-10

Llwyn Yr Eos Special Unit	57	124	116	240
Mefenydd	21	56	66	122
Mydroilan	6	6	8	14
Mynach	24	18	30	48
Newcastle Emlyn RFC Juniors	43	47	16	63
Penllwyn	12	14	18	32
Penlon	12	18	8	26
Penmorfa	9	5	4	9
Penparc	35	55	52	107
Penrhyncoch	24	59	58	117
Penuwch	20	25	21	46
Plascrug	129	223	157	380
Plascrug LC	73	62	41	103
Pontgarreg	7	12	7	19
Pontrydfendigaid	16	30	33	63
Pontsian	9	9	11	20
Rhydlewis	14	12	13	25
Rhydypennau	64	79	99	178
St Padarn	89	101	100	201
Talgarreg	18	15	9	24
Talybont	55	74	84	158
Trefilan	33	31	21	52
Tregaron	45	63	78	141
Trewen	28	67	26	93
Y Dderi	40	69	59	128
Y Ddwylan	35	33	34	67
Conwy	**2423**	**4071**	**3120**	**7191**
(Other...)	105	135	91	226
Abergele LC	18	25	14	39
Abergele RC	11	31	0	31
Cerrigydrudion Football Club	12	18	5	23
Colwyn Bay AC	20	40	34	74
Colwyn Bay Girls Football Club	11	0	33	33
Colwyn Bay HC	8	48	30	78
Colwyn Bay NC	21	0	60	60
Colwyn Bay RFC	21	183	27	210
Conwy CC	12	15	8	23
Dyffryn Conwy LC	8	11	6	17
Glan Conwy TC	6	14	10	24
James Alexander Barr Indoor Tennis	37	79	74	153
John Bright LC	24	47	39	86
Kinmel Bay Girls FC	8	0	30	30
Llandudno CC	19	49	13	62
Llandudno Junction Clinton James	19	0	41	41
Llandudno Junction Girls FC	12	0	28	28
Llandudno RC	21	138	25	163
Llanfairfechan TC	3	5	8	13
Llanwrst CC	10	20	4	24
Maesdu Golf Club	7	16	9	25
Mochdre CC	18	43	8	51

Dragon Sport Total Registrations by Club 2009-10

Nant Conwy RC	20	135	27	162
Penrhyn Bay Football Club	24	183	23	206
Pentrefoelas Comm FC	18	23	16	39
Rhos On Sea TC	8	7	10	17
St Josephs	51	68	65	133
Ysgol Betws Yn Rhos	15	22	18	40
Ysgol Blessed William Davies	42	43	46	89
Ysgol Bod Alaw	48	106	102	208
Ysgol Bodafon	25	39	8	47
Ysgol Bro Aled	38	56	71	127
Ysgol Bro Cernyw	63	77	65	142
Ysgol Bro Gwydir	46	186	89	275
Ysgol Capel Garmon	22	25	14	39
Ysgol Capeleulo	36	42	29	71
Ysgol Cerrigydnidion	31	72	61	133
Ysgol Craig Y Don	53	69	73	142
Ysgol Cynfran	61	77	72	149
Ysgol Cystennin	40	53	47	100
Ysgol Deganwy	68	91	72	163
Ysgol Dolgarrog	10	10	6	16
Ysgol Dolwyddelan	42	36	21	57
Ysgol Eglwys Bach	30	45	39	84
Ysgol Elfod	59	138	113	251
Ysgol Ffordd Dyffryn	22	37	31	68
Ysgol Glan Conwy	50	54	53	107
Ysgol Glan Morfa	36	60	43	103
Ysgol Glanwydden	41	51	53	104
Ysgol Iau Hen Golwyn	60	99	139	238
Ysgol Llanddoged	30	35	21	56
Ysgol Llanddulas	62	111	58	169
Ysgol Llandrillo yn Rhos	71	79	98	177
Ysgol Llangelynnin	49	59	72	131
Ysgol Llangwm	20	17	15	32
Ysgol Llannefydd	62	108	71	179
Ysgol Maelgwn	29	52	54	106
Ysgol Morfa Rhianedd	15	30	20	50
Ysgol Nant Y Coed	26	46	49	95
Ysgol Pant Y Rhedyn	44	76	58	134
Ysgol Pen Y Bryn	70	77	71	148
Ysgol Pencae	10	10	8	18
Ysgol Pendorlan	72	93	103	196
Ysgol Penmachno	13	5	6	11
Ysgol Porth Y Felin	42	30	77	107
Ysgol Rhydgaled	23	20	16	36
Ysgol Rowen	4	5	5	10
Ysgol San Sior	53	77	42	119
Ysgol St George	4	15	5	20
Ysgol Tal Y Bont	36	42	42	84
Ysgol Talhaiarn	24	39	33	72
Ysgol Tan Y Marian	21	33	18	51

Dragon Sport Total Registrations by Club 2009-10

Ysgol Towyn (Maes Owen)	58	60	74	134
Ysgol Tudno	42	69	49	118
Ysgol Y Plas	35	49	34	83
Ysgol Ysbyty Ifan	18	13	18	31
Denbighshire	**4201**	**5878**	**5095**	**10973**
(Other...)	682	740	1102	1842
Betws Gwerfyl Goch CP	89	105	106	211
Bodfari CP	39	51	19	70
Borthyn	34	62	41	103
Bryn Collen	93	122	111	233
Cefn Meriadog	52	94	30	124
Esgob Morgan	56	33	62	95
Gellifor CP	54	80	64	144
Gwyndyfdrwy/Llanyisilio/Carrog	76	71	59	130
Llanfair DC	54	47	81	128
Llangollen Cricket club	35	96	34	130
Llangollen Hockey Club	29	58	52	110
Llangollen L/C	30	39	24	63
Maes Hyfryd	36	36	39	75
Oak Tree Centre	20	60	31	91
Plas Brondyffryn School	70	122	66	188
Prestatyn Cricket club	33	93	61	154
Prestatyn L/C	29	32	28	60
Rhewl CP	49	66	40	106
Rhos Street	80	111	100	211
Rhyl Hockey Club	38	84	92	176
Rhyl L/C	30	40	34	74
St Asaph VP	36	70	45	115
St Bridgets School	49	0	102	102
Tir Morfa	58	61	40	101
Trefnant Controlled	27	44	20	64
Tremeirchion Controlled	112	60	52	112
Ysgol Bodelwyddan	58	75	70	145
Ysgol Bodnant	88	179	91	270
Ysgol Bro Cinmeirch	53	68	63	131
Ysgol Bro Fammau	97	160	113	273
Ysgol Bryn Clwyd	48	52	56	108
Ysgol Bryn Hedydd	83	143	102	245
Ysgol Caer Drewyn	52	73	37	110
Ysgol Christchurch	137	313	261	574
Ysgol Clocaenog	85	67	53	120
Ysgol Cyfylliog	46	38	23	61
Ysgol Dewi Sant	56	89	78	167
Ysgol Dyffryn Iau	30	30	17	47
Ysgol Emmanuel	102	203	160	363
Ysgol Frongoch	91	171	155	326
Ysgol Gwyddelwern	45	41	15	56
Ysgol Gymraeg Y Gwernant	24	40	36	76
Ysgol Henllan	56	45	26	71
Ysgol Heulfre	51	79	56	135

Dragon Sport Total Registrations by Club 2009-10

Ysgol Hiraddug Dyserth	70	92	98	190
Ysgol Llanbedr	50	48	30	78
Ysgol Llandrillo	27	28	26	54
Ysgol Llewellyn	118	303	191	494
Ysgol Mair	55	77	64	141
Ysgol Melyd	75	109	89	198
Ysgol Pant Pastynog Prion	61	62	33	95
Ysgol Pen Barras	57	100	64	164
Ysgol Penmorfa	135	250	228	478
Ysgol Pentrecelyn	126	92	79	171
Ysgol Twm O'r Nant	85	113	73	186
Ysgol Y Castell	54	81	66	147
Ysgol Y Llys	96	180	107	287
Flintshire	**4066**	**6735**	**4372**	**11107**
(Other...)	253	512	274	786
Abermorddu PS	61	107	127	234
Airbus Academy	34	99	0	99
Bro Carmel	106	170	74	244
Broughton Juniors	19	11	31	42
Bryn Coch PS	145	396	213	609
Bryn Deva PS	136	186	97	283
Bryn Gwalia Comm.First	15	34	30	64
Bryn Gwalia PS	59	93	60	153
Brynford PS	52	110	59	169
Buckley CC	12	24	2	26
Connahs Quay HC	6	10	10	20
Connahs Quay Nomads	36	82	0	82
Cornist Park PS	84	183	72	255
Custom House Lane	109	110	88	198
Deeside NC	48	0	128	128
Drury CP	58	84	74	158
Ewloe Green	87	185	116	301
Flint Gwynedd PS	113	278	109	387
Flint Mountain Ysgol Maes Edwin	13	7	13	20
Flint Netball Club	10	1	24	25
Flint RUFC	50	111	17	128
Glan Aber PS	48	73	25	98
Golftyn PS	69	114	95	209
Gronant PS	0	0	0	0
Gwernaffield Ysgol Y Waun	14	14	8	22
Gwernffryd Primary	11	44	24	68
Gwernymynydd PS	53	77	66	143
Halkyn CC	17	30	12	42
Holywell NC	18	0	44	44
Lixwm CP School	47	94	43	137
Llanfynydd CP	36	34	30	64
Mold NC	22	0	53	53
Mold RFC	50	124	12	136
Mold TC	24	40	36	76
Mountain Lane	81	120	84	204

Dragon Sport Total Registrations by Club 2009-10

Mynydd Isa	67	208	126	334
Nannerch	32	42	25	67
Nercwys PS	44	64	42	106
Northop CC	16	71	6	77
Northop Hall CC	16	53	10	63
Northop Hall CP	15	28	23	51
Penarlag PS	19	18	29	47
Pentrobin PS	21	39	23	62
Penyffordd FC	29	38	0	38
Penyffordd Juniors	63	100	61	161
Pontblyddyn CC	25	94	22	116
Queensferry PS	40	56	67	123
Rector Drew C in W V A	34	69	26	95
Rhes Y Cae PS	11	27	24	51
Rhosesmor Rhos Helyg	16	28	21	49
Saltney Ferry PS	18	27	40	67
Sandycroft CP	129	159	113	272
Sealand CP	48	72	61	133
Shotton Steel RFC	42	84	16	100
Southdown PS	82	132	111	243
St Anthonys PS	69	76	82	158
St Davids RC	35	60	38	98
St Ethelwolds	19	53	36	89
St Johns Primary School	8	10	7	17
St Marys RC PS	50	74	71	145
St Winifrides	11	17	10	27
Sychdyn PS	61	86	78	164
Taliesin PS	60	87	28	115
Trelawnyd Church In Wales	57	75	57	132
Trelogan PS	54	71	47	118
Ven Edward Morgan	77	107	69	176
Wepre CP	32	33	49	82
Westwood PS	31	37	38	75
Wood Memorial PS	30	38	37	75
Ysgol Bryn Garth	45	56	67	123
Ysgol Bryn Pennant	28	43	18	61
Ysgol Croes Atti	88	94	42	136
Ysgol Derwen Kinnerton	46	43	46	89
Ysgol Derwenfa	46	95	22	117
Ysgol Estyn	64	85	77	162
Ysgol Glanrafon	59	71	55	126
Ysgol Gwenffwrd	15	27	20	47
Ysgol Gymraeg Mornant Gwesper Picton	21	21	22	43
Ysgol Maes Glas	51	74	108	182
Ysgol Maes Glas Greenfield	1	13	13	26
Ysgol Merllyn	41	70	36	106
Ysgol Owen Jones	36	88	28	116
Ysgol Parc Y Llan	9	11	6	17
Ysgol Terrig	50	36	55	91
Ysgol Y Fron	37	58	42	100

Dragon Sport Total Registrations by Club 2009-10

Ysgol Y Llan	25	0	42	42
Ysgol Yr Esgob	47	60	30	90
Gwynedd	**3076**	**3878**	**3418**	**7296**
(Other...)	351	451	423	874
1st Llanberis Brownies	3	0	21	21
1st Portdinorwic Brownies	5	0	22	22
7th Bangor Brownies	12	0	39	39
Bala RFC	12	27	4	31
Bangor Hockey Club	8	15	25	40
Bethesda RFC	80	75	25	100
Caernafon RFC	36	190	20	210
Clwb Golff Nefyn	12	31	34	65
Clwb Hoci Penllyn	6	21	14	35
Clwb Peldreod Bontnewydd	26	148	8	156
Clwb Peldroed Llanrug	18	0	36	36
Dolgellau NC	8	0	8	8
Dolgellau RFC	40	28	8	36
Dreigiau Bach Penllyn	6	18	16	34
Harlech RFC	6	57	53	110
Pwllheli HC	20	33	160	193
Ysgol Aberdyfi	78	18	12	30
Ysgol Abererch	12	34	26	60
Ysgol Abergynolwyn	41	20	6	26
Ysgol Baladeulyn	18	12	12	24
Ysgol Beddgelert	15	8	24	32
Ysgol Bethel	42	80	65	145
Ysgol Beuno Sant	36	42	47	89
Ysgol Bontnewydd	30	39	39	78
Ysgol Borthygest	8	9	17	26
Ysgol Botwnnog	12	20	15	35
Ysgol Brithdir	21	10	12	22
Ysgol Bro Cynfal	28	20	12	32
Ysgol Bro Hedd Wyn	41	104	72	176
Ysgol Bro Tegid	84	92	74	166
Ysgol Bro Tryweryn	43	27	25	52
Ysgol Bronyfoel	20	32	34	66
Ysgol Brynaerau	35	41	31	72
Ysgol Cae Top	36	63	51	114
Ysgol Carmel	12	9	11	20
Ysgol Cefn Coch	26	40	34	74
Ysgol Clogau	46	24	23	47
Ysgol Crud Y Werin	17	16	10	26
Ysgol Cwm Y Glo	18	19	19	38
Ysgol Cymerau	76	85	132	217
Ysgol Dinas Mawddwy	22	21	11	32
Ysgol Dyffryn Dulas-Corris	41	34	41	75
Ysgol Dyrffryn Ardudwy	26	17	10	27
Ysgol Edern	21	35	21	56
Ysgol Edmwnd Prys	26	28	25	53
Ysgol Eifion Wyn	80	180	180	360

Dragon Sport Total Registrations by Club 2009-10

Ysgol Faenol	18	40	25	65
Ysgol Felinheli	34	36	36	72
Ysgol Felinwnda	6	9	6	15
Ysgol Ffridd Y Llyn	51	28	29	57
Ysgol Foel Gron	14	20	23	43
Ysgol Friog	19	29	19	48
Ysgol Garndolbenmaen	8	8	10	18
Ysgol Garnedd	82	172	156	328
Ysgol Gelli	16	13	10	23
Ysgol Glanadda	5	5	10	15
Ysgol Glancegin	51	40	20	60
Ysgol Gynradd Nefyn	28	36	29	65
Ysgol Gynradd Talysarn	14	10	15	25
Ysgol Gynradd Y Groeslon	18	27	5	32
Ysgol Hendre	59	90	32	122
Ysgol Hirael	8	14	11	25
Ysgol Llanalhaearn	12	11	9	20
Ysgol Llanbedr	30	28	33	61
Ysgol Llanbedrog	43	38	48	86
Ysgol Llandygai	10	16	14	30
Ysgol Llanelltyd	41	57	37	94
Ysgol Llanfachreth	31	27	12	39
Ysgol Llanllechid	8	18	14	32
Ysgol Llanllyfni	8	12	10	22
Ysgol Llanrug	16	21	17	38
Ysgol Llanystumdwy	19	33	32	65
Ysgol Llidiardau	7	9	5	14
Ysgol Llwyngwril	51	26	10	36
Ysgol Maenoffren	25	20	38	58
Ysgol Maesincla	42	104	96	200
Ysgol Manod	29	28	28	56
Ysgol Nebo	25	12	20	32
Ysgol O M Edwards	73	32	32	64
Ysgol Penisarwaen	32	23	27	50
Ysgol Penybryn - Bethesda	24	79	86	165
Ysgol Penybryn - Tywyn	38	52	53	105
Ysgol Rhiwlas	18	5	16	21
Ysgol Rhosgadfan	10	18	16	34
Ysgol Santes Helen	12	15	15	30
Ysgol Talsarnau	7	4	6	10
Ysgol Tan Y Castell	36	44	38	82
Ysgol Traeth	36	67	92	159
Ysgol Treferthyr	32	24	20	44
Ysgol Tregarth	6	15	4	19
Ysgol Tudweiliog	41	39	39	78
Ysgol Waunfawr	6	14	12	26
Ysgol Y Faenol	28	25	20	45
Ysgol Y Garreg	21	14	8	22
Ysgol Y Gelli	30	16	13	29
Ysgol Y Gorlan	58	54	36	90

Dragon Sport Total Registrations by Club 2009-10

Ysgol Y Parc	68	17	13	30
Ysgol Yr Eifl	12	11	6	17
Merthyr Tydfil	**1447**	**2662**	**1553**	**4215**
(Other...)	14	26	2	28
Abercanaid PS	11	15	19	34
Bedlinog PS	39	52	37	89
Caedraw PS	68	148	81	229
Cyfartha Junior School	65	86	53	139
Dowlais RFC	31	106	20	126
Edwardsville JS	84	155	139	294
Gellifaelog PS	35	51	37	88
Georgtown B and G Club	51	131	81	212
Goetre JS	72	86	43	129
Greenfield PS	21	34	20	54
Gwaunfarren PS	76	169	108	277
Gwernllwyn PS	20	35	21	56
Heolgerrig	32	21	44	65
Hills Plymouth Cricket Club	20	30	0	30
Hoovers CC	40	144	0	144
Merthyr District Scouts	22	28	34	62
Merthyr RFC	25	63	2	65
Mount Pleasant	18	38	13	51
Pant Primary	23	50	7	57
Pantyscallog Primary	15	35	7	42
Penydarren B & G Club	42	91	30	121
St Aloyisius PS	30	68	28	96
St Illltyds RCP	99	95	39	134
St Marys RC Primary	36	55	42	97
Treharris Mini RFC	30	130	16	146
Treharris NC	44	2	122	124
Trelewis PS	74	100	70	170
Troedyrhiw JS	67	185	127	312
Twynyrodyn PS	40	90	38	128
Ynysowen PS	74	106	81	187
Ysgol Coed Y Dderwen	28	41	36	77
Ysgol Rhyd Y Grug	47	79	64	143
Ysgol Sant Tudfil	38	99	74	173
Ysgol Y Graig	16	18	18	36
Monmouthshire	**2293**	**4263**	**3552**	**7815**
Abergavenny Brownies	14	0	41	41
Abergavenny Cricket Club	25	85	33	118
Abergavenny HC	23	49	35	84
Abergavenny NC	27	2	32	34
Abergavenny RC	11	34	18	52
Abergavenny RFC	15	34	16	50
Abergavenny Tennis Club	39	82	77	159
Alice Springs	35	67	48	115
Archbishop Rowan Williams	60	141	106	247
Caerwent YC	14	15	12	27
Caldicot Brownies	14	0	24	24

Dragon Sport Total Registrations by Club 2009-10

Caldicot RFC	19	55	11	66
Cantref Primary School	59	125	120	245
Chepstow AC	33	51	39	90
Chepstow CC	11	19	22	41
Chepstow RFC	11	32	11	43
Clydach FC	36	70	33	103
Cross Ash PS	50	95	90	185
Deri View PS	58	118	106	224
Durand PS	55	96	99	195
Garden City FC	20	48	26	74
Gilwern JS	53	130	108	238
Govilon PS	21	38	30	68
Goytre Athletics	34	41	32	73
Goytre Fawr PS	51	74	94	168
Green Lane JS	36	28	38	66
Kymin View	56	103	108	211
Little Mill T & H club	14	12	10	22
Llanarth CC	12	26	14	40
Llandogo PS	49	80	63	143
Llanfair Kilgeddin CW PS	28	34	30	64
Llanfoist PS	62	133	119	252
Llanover PS	29	34	33	67
Llantillio Pertholey	54	107	100	207
Llanvihangel Crucorney PS	31	36	43	79
Maerdy FC	10	27	21	48
Maerdy Junior FC	10	31	17	48
Magor Bapist youth club	33	49	38	87
Magor C in W PS	57	117	90	207
Monmouth CC	22	46	34	80
Monmouth RFC	21	40	13	53
Monmouth Tennis Club	18	29	18	47
Osbaston PS	63	130	107	237
Our Lady & St Michael	61	140	89	229
Overmonnow PS	46	76	69	145
Pembroke PS	55	103	87	190
Raglan PS	62	114	104	218
Rogiet PS	57	109	87	196
Shirenewton PS	56	116	104	220
St Mary's Caldicot	37	59	58	117
St Marys Chepstow	55	112	73	185
The Dell PS	69	113	96	209
Thornwell PS	56	80	71	151
Trellech PS	60	78	64	142
Undy PS	63	98	70	168
Usk Cricket Club	24	68	42	110
Usk PS	73	141	117	258
Ysgol Gymraeg Y Fenni	78	197	201	398
Ysgol Y Ffin	48	96	61	157
Neath Port Talbot	**2361**	**3282**	**2671**	**5953**
(Other...)	84	63	154	217

Dragon Sport Total Registrations by Club 2009-10

Alderman Davies	52	49	58	107
Alltwen PS	57	159	79	238
Baglan PS	43	51	43	94
Blaenbaglan PS	138	53	199	252
Blaendulais Primary	23	34	33	67
Blaengwrach PS	52	95	59	154
Blaenhonddan PS	49	100	45	145
Bryn Primary	23	23	13	36
Bryncoch	24	48	22	70
Bryncoch RFC	22	49	14	63
Brynhyfryd PS	39	68	35	103
Catwg PS	66	89	81	170
Central Juniors	45	42	52	94
Cilffrew PS	50	125	120	245
Clun PS	42	40	32	72
Coed Hirwaun PS	30	54	26	80
Coedffranc Juniors	63	106	87	193
Creunant PS	52	60	67	127
Croeserw	35	33	34	67
Crymlyn PS	17	29	33	62
Crynallt JS	108	114	78	192
Crynant	21	44	17	61
Cwmafan JS	11	30	30	60
Cwmgwrach RFC	22	30	4	34
Cwmnedd PS	35	51	42	93
Cymer Afan PS	12	15	15	30
Dyffryn Afan PS	7	7	8	15
Eastern PS	16	21	14	35
Glanymor Primary	7	10	9	19
Glyncorrwg PS	6	15	15	30
Gnoll Primary	78	138	61	199
Groes PS	46	40	74	114
Llangiwig PS	8	9	9	18
Maesmarchog	41	50	29	79
Melin Junior	61	81	78	159
Mynachlog Nedd	62	98	58	156
Neath Athletic RFC	24	36	4	40
Pontrhydyfen RFC	22	27	8	35
Resolven RFC	24	30	4	34
Rhyd Y Fro PS	20	11	10	21
Sandfields PS	54	61	36	97
Skewen RFC	22	34	2	36
St Josephs JS (Neath)	42	42	54	96
St Josephs JS (Port Talbot)	40	95	16	111
Tir Morfa PS	23	41	8	49
Tonmawr PS	8	3	3	6
Tonmawr RFC	24	68	8	76
Tonna RFC	22	49	3	52
Tonnau Community PS	32	70	68	138
Tywyn PS	27	47	14	61

Dragon Sport Total Registrations by Club 2009-10

Waunceirch PS	32	59	45	104
YG Y Wern	35	29	23	52
YGG Blaendulais	46	39	56	95
YGG Castell Nedd	38	93	98	191
YGG Cwm Nedd	44	43	50	93
YGG Gwaun Cae Gurwen	8	17	13	30
YGG Pontardawe	15	28	25	53
YGG Rhosafan	32	39	66	105
YGG Tyler'Ynn	58	80	84	164
YGGD Cwmgors	21	35	23	58
YGGD Cwmllynfell	16	21	30	51
YGGD Rhiwfawr	28	15	21	36
Ynysfach PS	13	13	35	48
Ynysmaerdy PS	44	34	37	71
Newport	**2178**	**4489**	**3897**	**8386**
(Other...)	83	94	64	158
Alt-Yr-Yn Lawn Tennis Club	36	78	54	132
Alway Primary	30	33	21	54
Brynglas PS	62	82	70	152
Caerleon Endowed	150	296	341	637
Caerleon Lodge	61	105	74	179
Clytha PS	44	35	28	63
Crindau PS	109	171	81	252
Duffryn Junior	47	105	54	159
Durham Road	77	103	52	155
Eveswell PS	26	18	88	106
Firbank Dale TC	36	83	59	142
Gaer Junior School	70	85	116	201
Glasllwch	23	243	266	509
High Cross PS	59	43	69	112
Langstone JS	75	104	65	169
Llanmartin	104	106	64	170
Lliswerry Junior	52	49	99	148
Maesglas PS	58	92	88	180
Maindee PS	19	38	6	44
Malpas Court PS	34	33	20	53
Malpas Park PS	44	38	50	88
Maplas C in W Juniors	63	125	137	262
Marshfield PS	52	512	525	1037
Millbrook JS	49	44	51	95
Milton JS	20	24	25	49
Monnow JS	17	48	43	91
Mount Pleasant PS	53	73	66	139
Pentrepoeth PS	54	384	329	713
Pillgwenlly PS	35	55	29	84
Ringland JS	18	68	14	82
Rogerstone PS	61	146	117	263
St Andrews JS	37	241	296	537
St Davids RC PS	30	15	16	31
St Gabriels RC	56	57	13	70

Dragon Sport Total Registrations by Club 2009-10

St Josephs PS	71	125	68	193
St Julians JS	86	132	83	215
St Marys RC PS	74	146	96	242
St Michaels	49	92	76	168
St Woolos PS	36	105	26	131
Ysgol Gymraeg Casnewydd	18	63	58	121
Pembrokeshire	**3039**	**5128**	**4077**	**9205**
(Other...)	223	269	280	549
Angle VC School	4	6	6	12
Bloomfield Club	7	7	8	15
Broad Haven School	81	75	109	184
Burton VC	15	31	23	54
Camrose FC	30	120	20	140
Cilgerran	8	18	20	38
Clarbeston Rd FC	30	120	0	120
Coastlands CP	25	34	32	66
Cosheston VC	2	5	5	10
Croesgoch CP	12	16	11	27
Crymych RFC	24	60	20	80
Eglwyswrw CP	14	63	55	118
Fenton PS	82	230	179	409
Fishguard NC	36	0	93	93
Fishguard RFC	24	40	0	40
Fishguard TC	36	39	27	66
Glannau Gwaun	36	58	53	111
Golden Grove	64	57	88	145
Goodwick PS	32	47	71	118
Hakin CP	14	20	8	28
Haverfordwest NC	36	0	110	110
Haverfordwest RFC	24	70	10	80
Haverfordwest VC School	54	62	54	116
Hayscastle CP	14	19	10	29
Holy Name PS	18	18	48	66
Hubberston	51	57	47	104
Johnston CP School	17	46	33	79
Johnston Kids Club	7	7	4	11
Kilgetty FC	30	120	0	120
Lamphey CP	16	39	35	74
Llangwm RFC	24	70	10	80
Llangwm VC	35	82	67	149
Manorbier	37	50	28	78
Mary Immaculate RC	95	163	132	295
Mathry CP	5	10	10	20
Milford Haven JS	50	101	94	195
Milford Haven NC	36	0	39	39
Milford Haven RFC	24	40	0	40
Monkton CP	20	24	5	29
Monkton Priory Comm PS	26	22	19	41
Narberth CP	48	66	56	122
Nerberth RFC	12	35	5	40

Dragon Sport Total Registrations by Club 2009-10

Neyland Junior School	49	117	147	264
Neyland RFC	24	70	10	80
Pembroke Dock CP	95	189	136	325
Pembroke Dock Quins RFC	24	70	10	80
Pembroke NC	36	0	85	85
Pembroke RFC	24	70	10	80
Pennar JS	73	145	79	224
Prendegast CP School	94	127	87	214
Puncheston	12	51	31	82
Sageston CP School	68	103	90	193
Saundersfoot FC	30	30	0	30
Saundersfoot PS	60	87	129	216
Solva AFC	30	24	0	24
Solva CP	4	10	13	23
St Aidan's VA School	27	28	19	47
St Davids RFC	24	30	10	40
St Francis RC School	6	18	21	39
St Marks VA School	68	125	50	175
St Marys RC	21	24	31	55
St Oswalds Jeffreyston	62	94	28	122
St Oswald's VA	22	42	29	71
St Teilos RC	97	117	95	212
Stackpole VC	35	50	33	83
Stepaside CP	79	186	153	339
Tavernspite	64	160	180	340
Templeton	76	90	89	179
Tenby AFC	15	60	12	72
Tenby JS	70	108	98	206
Tenby Netball Club	36	0	141	141
Tenby RFC	24	70	10	80
Trefloyne Golf Club	8	50	49	99
Whitland RFC	24	70	10	80
Wolfscastle CP School	6	12	10	22
Ysgol Bro Dewi	6	12	17	29
Ysgol Bro Ingli	13	39	34	73
Ysgol Brynconin	12	51	35	86
Ysgol Ger Y Llan	13	16	19	35
Ysgol Glan Cleddau	70	95	85	180
Ysgol Maenclochog	60	72	68	140
Powys	**3002**	**5085**	**3381**	**8466**
(Other...)	239	911	277	1188
Abercrave CP	28	34	28	62
Aberhafesp CP	20	31	25	56
Abermule CP	27	12	31	43
Archdeacon Griffiths C In W	24	50	46	96
Arddleen CP	26	35	33	68
Banw Primary	34	51	26	77
Beacons Junior Netball Club	7	8	17	25
Beguildy C in W School	25	38	17	55
Berriew CP School	12	20	20	40

Dragon Sport Total Registrations by Club 2009-10

Brecon Integrated Sports Assoc	36	58	13	71
Bronllys CP School	20	16	4	20
Brynhafren CP School	16	15	11	26
Builth Wells CP	36	101	88	189
Buttington/Trewern CP School	7	35	17	52
Cae Hopkins CP	36	82	82	164
Caersws	78	180	143	323
Carreghofa CP School	8	6	3	9
Castle Caereinion CIW	6	7	5	12
Clyro C In W School	20	22	2	24
Cobra Juniors RC	31	100	9	109
Cradoc CP School	20	43	30	73
Crickhowell CP School	18	55	49	104
Crossgates CP	76	111	61	172
Dolfor CP	14	17	14	31
Dyffryn Trannon PS	20	54	65	119
Ffynnongynydd C in W	12	5	10	15
Forden C in W School	14	26	7	33
Gladestry C in W School	10	5	5	10
Glanrhyd CP	43	66	72	138
Guilsfield CP School	59	89	136	225
Gurnos CP	23	21	27	48
Hafren CP	59	139	90	229
Irfon Valley CP	31	29	35	64
Knighton C in W	18	19	15	34
Leighton CP School	27	18	11	29
Llanbedr C in W School	56	52	36	88
Llandrindod Wells Cefnllys	79	91	96	187
Llandrindod Wells Trefonnen	34	35	58	93
Llandysilio C in W JS	12	45	29	74
Llanelwedd Cont Sch	46	55	30	85
Llanerfyl Foundation	10	30	16	46
Llanfaes CP School	62	78	56	134
Llanfair Caereinion Primary	20	35	27	62
Llanfechain School	12	12	11	23
Llanfihangel Rhydithon	24	35	50	85
Llanfyllin PS	20	47	30	77
Llangattock C in W School	52	71	96	167
Llangors C In W School	13	38	11	49
Llangyndir CP School	58	92	63	155
Llanidloes CP School	10	12	8	20
Llanigon CP School	22	14	8	22
Llanrhaeadr Ym Mochnant	4	10	6	16
Llansantffraid School	36	34	37	71
Llanymynach Boarder Childcare	18	16	12	28
Machynlleth Primary	12	22	26	48
Maesydre CP School	36	58	39	97
Maesyrhandir CP School	66	89	41	130
Montgomery C in W JS	8	17	18	35
Mount Street JS	19	40	29	69

Dragon Sport Total Registrations by Club 2009-10

N-Able	37	22	14	36
Nantmel C in W PS	40	31	53	84
Newbridge on Wye C in W	25	44	42	86
Newotwn Girls FC	16	0	26	26
Newtown AC	15	14	24	38
Penrhos CP	48	33	28	61
Penygloddfa CP School	75	160	65	225
Presteigne CP School	69	148	112	260
Priory C In W School	52	97	54	151
Radnor Valley CP	16	20	18	38
Rhayader C in W	54	64	25	89
Rhosgoch JFC	9	27	9	36
Sennybridge CP School	62	93	27	120
St Idloes Golf Club	14	13	9	22
St Josephs RC Aided	72	58	56	114
St Marys RC	5	7	5	12
St Michaels	24	26	21	47
Talgarth CP School	12	11	10	21
Trefanney CP School	6	8	8	16
Treowen CP School	23	37	33	70
Welshpool Golf Club	25	63	22	85
White Stars FC	30	134	13	147
Whitton (Aided) School	56	63	48	111
Ysgol Bro Cynllaith	13	2	25	27
Ysgol Cynlais	26	62	46	108
Ysgol Dafydd Lloyd	16	15	10	25
Ysgol Dolafon	38	37	28	65
Ysgol Glantwymyn	17	25	34	59
Ysgol Gymraeg Ynysgedwyn	57	48	42	90
Ysgol Meifod	19	23	25	48
Ysgol Penmaes	23	36	12	48
Ysgol Pennant	10	12	8	20
Ysgol Pontrobert	21	34	22	56
Ysgol Rhiw Bechan	27	46	22	68
Ysgol Y Bannau	6	15	5	20
Ystradgynlais multisports club	35	20	23	43
Swansea	**4071**	**7276**	**4810**	**12086**
(Other...)	290	667	77	744
1st Gorseinon Brownies	14	0	45	45
1st Gorseinon Rainbow Brownies	8	0	12	12
1st Grovesend Brownies	12	0	15	15
1st Loughor Brownies	26	0	40	40
1st Loughor Rainbow Brownies	9	0	12	12
Afryn PS	39	44	27	71
Asian Youth Club	10	13	9	22
Birchgrove PS	10	16	10	26
Bishopston PS	87	101	68	169
Blaenymaes Primary	9	15	3	18
Bonymaen CC YC	10	12	16	28
Bonymaen RFC	41	151	12	163

Dragon Sport Total Registrations by Club 2009-10

Brynhyfryd JS	108	151	96	247
Brynmill PS	12	32	28	60
Cadle Primary	35	55	39	94
Casllwchwr PS	57	70	52	122
Christchurch PS	74	121	58	179
Cila PS	67	46	69	115
Clase PS	64	83	49	132
Clwyd Primary	51	66	35	101
Clydach JS	61	82	36	118
Clyne Golf Club	8	26	13	39
Craigfelen PS	40	43	32	75
Crwys PS	54	70	29	99
Cwm PS	16	95	62	157
Cwmrhydyceirw Primary	44	67	29	96
Danygraig PS	8	26	30	56
Dunvant JS	69	86	94	180
Dunvant RFC	40	140	6	146
Dylan Thomas Comprehensive	4	4	3	7
Falls Bay RFC	41	157	7	164
Glais PS	19	12	6	18
Glyncollen Primary	6	16	17	33
Gors Community PS	59	82	39	121
Gorseinon JS	58	120	40	160
Gorseinon YC	36	88	0	88
Gowerton RFC	38	71	4	75
Grange PS	32	48	49	97
Gwyrosydd	41	55	36	91
Hafod PS	24	61	13	74
Hendrefoilan PS	71	36	134	170
Knelston PS	31	16	31	47
Landore CC	16	13	0	13
Llangyfelach PS	74	67	50	117
Llanmorlais PS	24	18	13	31
Llanrhidian PS	61	64	50	114
Mayals PS	39	36	42	78
Morriston Primary	61	59	57	116
Morriston RFC	61	200	0	200
Morriston Youth Club	10	10	32	42
Newton PS	124	137	99	236
Parkland PS	10	19	25	44
Penclawdd PS	45	54	49	103
Pengelli PS	41	48	57	105
Penlan RFC	18	72	0	72
Penllergaer PS	26	12	45	57
Pentrepoeth Juniors	120	120	101	221
Penyfro PS	22	0	32	32
Penyrheol PS	74	93	83	176
Plasmarl PS	24	19	13	32
Pontarddulais CC	10	18	10	28
Pontarddulais RFC	36	176	12	188

Dragon Sport Total Registrations by Club 2009-10

Pontardulais PS	49	53	33	86
Pontlliw PS	49	101	46	147
Pontlliw Youth Club	8	23	9	32
Pontybrennin PS	42	59	58	117
Portmead Primary	31	44	15	59
Sketty PS	44	44	59	103
South Gower RFC	29	88	9	97
St Helens PS	40	54	18	72
St Illtyds	21	13	11	24
St Josephs Cathedral JS	60	61	98	159
St Josephs PS	28	26	12	38
St Thomas	70	73	61	134
Stadwen Youth Club	12	18	12	30
Swansea Bay Boy's	52	473	276	749
Swansea Bravehearts	40	68	74	142
Swansea Girl's Hockey	30	0	329	329
Swansea Harriers	123	1009	985	1994
Swansea Uplands RFC	17	79	4	83
Talycopa PS	33	42	44	86
Terrace Rd PS	89	62	31	93
Townhill PS	30	53	12	65
Trallwn PS	13	27	27	54
Tre Uchaf	52	46	15	61
Tregwyr JS	92	101	84	185
Waun Wen	83	73	78	151
Waunarlwydd	51	58	49	107
Waunarlwydd RFC	22	58	0	58
YGG Llwynderw	9	10	13	23
YGG Login Fach	20	31	27	58
YGG Lon Las	33	76	28	104
YGG Pontybrennin	11	15	6	21
Ynystawe Primary	59	59	35	94
Torfaen	**2453**	**5567**	**2138**	**7705**
(Other...)	403	802	292	1094
Blaenavon Blues	51	232	40	272
Brookfield PS	35	37	52	89
Coed Eva Jnr AFC	42	180	45	225
Coed Eva Junior	24	49	24	73
Croesyceiliog CC	14	21	6	27
Croesyceiliog JS	29	17	58	75
Croesyceiliog Jun AFC	52	144	43	187
Croesyceiliog RFC	52	195	16	211
Cwmbran AC	27	39	27	66
Cwmbran Celtic AFC	61	222	35	257
Cwmbran CFYP	10	55	0	55
Cwmbran Harriers Athletics Club	10	5	6	11
Cwmbran NC	36	4	48	52
Cwmbran RC	64	182	14	196
Cwmbran TC	55	106	72	178
Cwmffrwdoer PS	28	2	34	36

Dragon Sport Total Registrations by Club 2009-10

Garnteg PS	48	70	59	129
Garnteg RC	36	120	40	160
George Street PS	45	53	22	75
Greenmeadow PS	53	40	20	60
Griffithstown Football Club	39	147	1	148
Griffithstown JS	37	73	50	123
Griffthstown Junior AFC	20	70	0	70
Henllys C in W JS	52	56	81	137
Henllys Rangers	70	482	58	540
Hillside PS	44	53	49	102
Hollybush PS	7	1	10	11
Llanyrafon AFC	59	318	75	393
Llanyrafon PS	76	120	94	214
Maendy Primary	24	6	25	31
New Inn PS	71	94	40	134
Our Lady of the Angels	20	32	23	55
Panteg Cricket Club	13	17	1	18
Pentwyn CC	9	16	2	18
Penygarn JS	66	85	67	152
Ponthir FC	14	25	0	25
Ponthir Junior AFC	22	38	0	38
Ponthir VC PS	36	68	55	123
Pontnewydd AFC	52	242	20	262
Pontnewydd PS	40	52	59	111
Pontnewynydd Primary	30	48	19	67
Pontymoile PS	65	59	83	142
Pontypool UTD Rugby Club	33	68	2	70
Race United AFC	50	180	73	253
St Davids RC PS	67	102	16	118
St Peters C in W PS	41	63	41	104
Tranch FC	43	135	30	165
Trevethin NC	22	7	11	18
Trevethin,Penygarn Jnr	40	82	4	86
Victoria PS	6	13	5	18
Woodlands JS	22	5	26	31
Ysgol Bryn Onnen	30	97	90	187
Ysgol Gymraeg Cwmbran	58	138	75	213
Vale of Glamorgan	**2939**	**3280**	**2432**	**5712**
(Other...)	249	272	190	462
Albert PS	66	75	15	90
All Saints PS	7	18	12	30
Barry FC Welsh Club	24	38	8	46
Barry Island PS	64	48	55	103
Barry NC	28	1	51	52
Barry RFC	54	102	7	109
Bryn Hill Golf Club	14	8	4	12
Cadoxton Primary School	48	44	19	63
Cowbridge All Stars NC	47	34	110	144
Cowbridge RFC	54	60	6	66
Dinas Powys RFC	54	65	7	72

Dragon Sport Total Registrations by Club 2009-10

Eagleswell Primary	61	97	90	187
Evenlode	28	58	3	61
Fairfield	51	37	57	94
Gladstone PS	27	24	29	53
Glamorganshire Golf Club	10	14	7	21
Gwenfo PS	32	36	21	57
High Street	36	34	31	65
Jenner Park	13	19	24	43
Llancarfan PS	56	62	44	106
Llandough	13	2	9	11
Llanfair PS	41	9	24	33
Llanilltud Fawr PS	21	16	28	44
Llantwit RFC	54	50	5	55
Murch JS	29	59	24	83
Nifty Kids club	120	30	42	72
Oakfield PS	12	20	5	25
Palmerston Primary	175	240	205	445
Penarth Junior Hockey	40	36	53	89
Penarth RFC	54	67	2	69
Penarth Town FC	47	73	14	87
Pendoylan PS	15	30	20	50
Porthkerry Panthers	31	67	6	73
Rhws Primary	68	121	114	235
Romilly JS	52	53	17	70
St Andrews Major	59	51	57	108
St Athan PS	71	43	72	115
St Brides PS	81	105	71	176
St Davids PS	27	42	21	63
St Illtyd PS	68	95	90	185
St Josephs	54	60	46	106
St Nicholas PS	70	80	36	116
Sully PS	107	88	117	205
Sully RFC	52	12	0	12
The Gathering Place Club	24	13	7	20
The Vale	15	116	174	290
The Vale & Barry Harriers	27	28	42	70
Vale All Sports	37	37	21	58
Vale Health and Raquets Club	106	7	11	18
Victoria PS	88	105	30	135
Wick & Marcross PS	34	57	32	89
Windsor TC	24	47	68	115
Y Bont Faen Primary	43	37	11	48
YG Pen Y Garth	13	3	12	15
Ysgol Gwaun Y Nant	8	12	9	21
Ysgol Iolo Morgannwg	26	44	36	80
Ysgol Sant Baruc	13	31	35	66
Ysgol St Curig	97	148	76	224
Wrexham	**3190**	**6247**	**4544**	**10791**
(Other...)	179	515	290	805
Acrefair CP	49	70	46	116

Dragon Sport Total Registrations by Club 2009-10

Acton Park Juniors	63	122	125	247
Alexandra	99	155	106	261
Barkers Lane	57	84	70	154
Black Lane CP	75	68	150	218
Borras Park Juniors	70	107	87	194
Brynteg CP	54	68	35	103
Cefn Mawr CP	49	85	80	165
Ceiriog JS	180	292	183	475
Cynddelw PS	50	87	68	155
Cynddelw School	12	24	0	24
Deiniol	40	69	68	137
Eyton School	39	60	41	101
Froncysyllte School	20	30	15	45
Garth CP	50	74	72	146
Gresford All Saints	95	154	120	274
Gwenfro Juniors	44	103	50	153
Gwersyllt JS	76	108	85	193
Hafod y Wern School	153	205	120	325
Hanmer St Chads	15	25	18	43
Holt PS	21	40	31	71
Johnstown Juniors	83	137	97	234
Llanarmon DC	25	22	19	41
Llay Junior Football Club	44	124	22	146
Llay Park	65	65	73	138
Madras	73	110	117	227
Maes Y Llan JS	80	275	253	528
Minera SchooL	29	49	28	77
Penycae JS	47	64	41	105
Pontfadog	46	32	39	71
Rhosddu	83	412	93	505
Rhostyllen	54	56	53	109
Rhosymedre JS	30	37	18	55
St Annes PS	34	37	23	60
St Giles JS	74	96	47	143
St Marys C in W	18	18	10	28
St Marys Overton	56	99	68	167
St Marys RC	99	287	171	458
St Marys Ruabon	19	10	42	52
St Pauls	15	30	18	48
St Peters	120	159	135	294
Talwrn Green School	27	54	23	77
Tanyfron PS	12	25	0	25
The Rofft	62	73	99	172
Victoria JS	52	91	76	167
Wat's Dyke PS	61	720	582	1302
Y Sant Dunawd	67	89	81	170
Ysgol Bodhyfryd	9	0	16	16
Ysgol Bryn Tabor	41	56	30	86
Ysgol Deniol	70	119	59	178
Ysgol Heulfan	60	124	64	188

Dragon Sport Total Registrations by Club 2009-10

Ysgol Hooson	52	125	108	233
Ysgol Min Y Ddol	39	51	60	111
Ysgol Penrhyn Juniors	37	46	87	133
Ysgol Plas Coch	17	10	32	42
Carmarthenshire	**3384**	**3974**	**3429**	**7403**
(Other...)	9	0	9	9
2nd St Clears Cub Scouts	14	20	5	25
Abergwili	17	13	37	50
Amman Utd RFC	29	24	4	28
Amman Valley Junior HC	20	4	28	32
Amman Valley TC	12	9	8	17
Ammanford Junior	38	59	60	119
Ammanford NC	12	0	25	25
Ammanford RFC	29	24	4	28
AV Netball	23	0	50	50
Betws RFC	29	24	4	28
Betws RFC U8s	16	12	2	14
Brechfa	14	26	10	36
Bryn CP School	17	32	23	55
Brynaman RFC	29	24	4	28
Brynsaron School	8	12	12	24
Brynsierfel CP	9	14	11	25
Brynteg School	27	32	27	59
Burry Port CP	44	75	62	137
Burry Port RFC	29	24	4	28
Bynea RFC	29	24	4	28
Caer Felin School	7	11	9	20
Carmarthen Athletics RFC	29	24	4	28
Carmarthen Junior HC	6	0	15	15
Carmarthen Netball Club	17	0	30	30
Carmarthen Quins RFC	29	24	4	28
Carmarthen Tennis Club	36	51	52	103
Cefneithin CP	21	24	22	46
Cefneithin RFC	29	24	4	28
Cross Hands CP	64	95	59	154
Cub Scouts Carmarthen	34	80	60	140
Cynwyl Elfed	13	5	18	23
Drefach School	8	20	20	40
Felinfoel CP	28	41	41	82
Felinfoel RFC	29	24	4	28
Ferryside PS	6	6	6	12
Furnace CP	18	33	13	46
Furnace RFC	29	24	4	28
Gorslas	24	33	23	56
Hendy CP	74	86	74	160
Hendy RFC	42	36	6	42
Johnstown CP	60	83	80	163
Kidwelly Netball Club	35	0	60	60
Kidwelly RFC	29	24	4	28
Lampeter RFC U8s	29	24	4	28

Dragon Sport Total Registrations by Club 2009-10

Laugharne VCD School	16	19	36	55
Llandeilo PS	12	28	20	48
Llandeilo RFC	29	24	4	28
Llandovery RFC	29	24	4	28
Llandovery Tennis Club	12	10	9	19
Llandybie RFC	13	12	2	14
Llandybie School	6	12	11	23
Llanedi School	45	43	53	96
Llanelli Dragons	35	0	40	40
Llanelli Fit 4 Fun, Athletics	16	12	12	24
Llanelli Fit 4 Fun, Cricket	16	18	14	32
Llanelli Fit 4 Fun, Invasion	16	16	12	28
Llanelli TC	18	52	56	108
Llanelli Wanderers RFC	29	24	4	28
Llanelli, Fit 4 Fun Football	16	12	16	28
Llanfihangel Yr Arth Golf Club	13	16	17	33
Llanfynydd	24	25	25	50
Llangadog	33	48	43	91
Llangenech JS	58	126	76	202
Llangennech Junior NC	18	0	40	40
Llangennech Netball	11	0	20	20
Llangennech RFC	29	24	4	28
Llangunnor CP	18	28	22	50
Llanllwni School	11	15	27	42
Llanmiloe School	7	6	4	10
Llanon CP	23	35	34	69
Llanpumpsaint PS	21	26	21	47
Llansadwrn School	6	5	6	11
Llansteffan School	23	34	26	60
Llanybydder School	6	8	4	12
Llechyfedach CP	16	13	20	33
Meidrim School	6	9	11	20
Menter Bro Dinefwr Golf Club	8	16	12	28
Menter Bro Dinefwr Netball Club	4	0	15	15
Mini Merlins NC	23	0	31	31
Model VAP	29	23	48	71
Mynyddgarreg RFC	29	24	4	28
Mynyddygarreg CP	5	6	5	11
Myrddin	24	26	10	36
Nantgaredig	18	28	25	53
Nantygroes School	6	12	12	24
New Dock Stars RFC	29	24	4	28
Newcastle Emlyn RFC	29	24	4	28
Old Road School	29	48	37	85
Parc y Tywyn	63	106	84	190
Parcyrhun	11	24	20	44
Pembrey CP	24	34	33	67
Penboyr School	4	5	6	11
Peniel	55	90	73	163
Penygaer CP	20	30	26	56

Dragon Sport Total Registrations by Club 2009-10

Penygroes RFC	29	24	4	28
Penygroes School	8	5	7	12
Pontiets RFC	29	24	4	28
Pontyberem	24	47	43	90
Pontyberem RFC	29	24	4	28
Pwll CP	4	10	12	22
Rhys Pritchard	16	32	26	58
Richmond Park	83	139	108	247
Saron CP	16	28	41	69
Ser Y Cwm Jnrs club	35	0	75	75
St Clears Netball Club.	6	0	15	15
St Clears RFC U8s	29	24	4	28
St Marys	19	36	26	62
St Marys School (Carmarthen)	44	72	72	144
Stebonheath	98	129	59	188
Swiss Valley CP	51	80	73	153
Talley School	29	30	23	53
Tregib Hockey Club	16	12	28	40
Trimsaran Netball Club	23	0	30	30
Trimsaran RFC	29	24	4	28
Tumble CP	21	27	19	46
Tumble RFC	29	24	4	28
Tycroes Golf Club	28	28	11	39
Tycroes RFC	29	24	4	28
Whitland PS	27	23	26	49
YG Brynamman	39	84	52	136
YG Parcyrhwn	6	27	15	42
YG Ponthenri	14	16	13	29
YG Tycroes	19	21	20	41
Ysgol Blaenau	6	7	8	15
Ysgol Bro Brynach	11	9	15	24
Ysgol Capel Cynfab	13	15	11	26
Ysgol Carreg Hirfaen	6	14	11	25
Ysgol Cwmifor	18	18	21	39
Ysgol Cwrt Henri	6	8	11	19
Ysgol Ffair-fach	25	39	33	72
Ysgol Griffith Jones	23	33	22	55
Ysgol Gwenllian	6	6	7	13
Ysgol Gymraeg Teilo Sant	43	47	38	85
Ysgol Gynradd Dewi Sant	34	54	38	92
Ysgol Llansawel	14	14	13	27
Ysgol Rhydeman	33	46	43	89
Ysgol Y Bedol	16	39	36	75
Ysgol Y Castell	97	127	136	263
Ysgol Y Dderwen	9	11	7	18
Ysgol Y Fro	4	5	6	11
Rhondda Cynon Taff	**5240**	**7948**	**4842**	**12790**
(Other...)	630	685	326	1011
Abercynon RFC	40	120	36	156
Aberdare Athletics Club	24	40	45	85

Dragon Sport Total Registrations by Club 2009-10

Aberdare TC	27	20	22	42
Aberdare Town C in W	17	47	14	61
Abernant PS	74	83	120	203
Alaw PS	25	15	35	50
Beddau RFC	90	256	46	302
Blaengwawr PS	10	15	5	20
Brynna PS	56	41	86	127
Caegarw PS	15	12	27	39
Cambrian Colts RFC	40	20	0	20
Capcoch PS	42	48	36	84
Caradog JS	22	49	28	77
Carnetown PS	28	37	75	112
Cefn PS	87	155	110	265
Coedpenmaen PS	35	9	75	84
Coedylan PS	55	70	51	121
Craig Yr Hesg	44	74	70	144
Cwmbach C In W	6	5	5	10
Cwmbach JS	25	72	70	142
Cwmclydach JS	47	58	32	90
Cwmdare PS	78	271	119	390
Cwmlai PS	26	52	28	80
Cymmer JS	24	21	27	48
Darrenlas PS	20	5	14	19
Dolau PS	37	106	46	152
Fynnon Taff PS	26	16	8	24
Gelli PS	44	61	43	104
Glynhafod JS	77	43	126	169
Gwauncelyn PS	1	12	12	24
Gwaunmeisgyn JS	63	112	36	148
Hafod PS	59	58	51	109
Hendreforgan JS	38	3	50	53
Heol Y Celyn	54	166	100	266
Hirwaun PS	22	45	50	95
Llan and Llan Hockey	44	17	18	35
Llanharan PS	40	36	44	80
Llanhari Primary	10	20	1	21
Llantrisant TC	26	32	35	67
Llantwit Fadre JS	35	28	26	54
Llantwit Fadre RFC	80	164	18	182
Llwyn Crun JS	7	14	14	28
Llwynypia PS	18	16	15	31
Maerdy Community First Group	58	236	225	461
Maerdy JS	2	12	12	24
Maerdy RFC	40	70	30	100
Maes Y Bryn PS	46	83	66	149
Maesycoed PS	32	64	20	84
Miskin PS	64	104	75	179
Mountain Ash Netball	22	0	35	35
Oaklands PS	130	92	88	180
Our Ladys RC	44	66	52	118

Dragon Sport Total Registrations by Club 2009-10

Parc PS	45	36	48	84
Park Lane Special	130	160	92	252
Pen Y Graig RFC	55	74	4	78
Penderyn PS	36	80	48	128
Pengeulan PS	30	24	8	32
Penpych PS	36	84	11	95
Penrhiwceiber PS	54	64	46	110
Penrhys JS	64	72	71	143
Penygawsi PS	18	28	12	40
Penyrenglyn Jnr S	163	164	100	264
Penywaun JS	16	20	10	30
Perthcelyn CS	44	126	45	171
Pontrhondda PS	16	12	10	22
Pontyclun FC	41	88	0	88
Pontyclun PS	40	140	100	240
Pontypridd NC	43	0	80	80
Pontypridd RFC	184	261	26	287
Porth JS	69	93	47	140
Rhigos Comm Sports Hall	34	17	19	36
Rhigos Primary	46	59	69	128
Rhigos RFC	32	27	6	33
Rhondda HC	40	8	15	23
Rhydyfelin RFC	90	201	20	221
St Gabriel & Raphael	17	24	42	66
St Margarets RC PS	32	52	38	90
St Michaels PS	20	41	27	68
Ton JS	20	15	22	37
Tonypandy PS	80	62	56	118
Tonyrefail PS	36	107	51	158
Tonyrefail RFC	85	218	16	234
Tonysguboriau PS	60	81	81	162
Trealaw PS	24	90	32	122
Treherbert FC	40	104	0	104
Trehopcyn PS	45	75	26	101
Treorci PS	38	22	36	58
Trerobart PS	120	256	116	372
Trf-y-rhyg Primary	56	47	36	83
Tylorstown PS	15	55	20	75
Uni of Glamorgan	25	48	43	91
Williamstown PS	10	0	10	10
YGG Abercynon	68	143	124	267
YGG Bronllwyn	24	9	27	36
YGG Castellau	44	78	6	84
YGG Evan James	22	0	43	43
YGG Llwyncelyn	46	74	54	128
YGG Llyn Y Forwyn	34	41	33	74
YGG Tonyrefail	34	30	34	64
YGG Ynyswen	5	0	12	12
Ynyshir JS	15	27	4	31
Ysgol Henfelin	38	108	76	184

Dragon Sport Total Registrations by Club 2009-10

Ysgol Ty Coch	30	74	32	106
Ysgol Yr Eos	50	74	24	98
Ystrad Rhondda RFC	75	199	36	235
Grand Total	**66186**	**105587**	**73831**	**179418**

Dragon Sport Activity Stats

Term	(Multiple Items)

	Values							
Activity	**Total Boys**	**Total Girls**	**Total Registrations**	**Boys X5**	**Girls X5**	**Total Sessions**	**Ethnic Background**	**No of Disabled**
Athletics	11717	10633	22350	9791	8780	6039	533	458
Boccia	108	97	205	78	67	69	11	32
Cricket	7902	3859	11761	6929	3205	4253	336	143
Football	28908	8764	37672	25384	7436	13779	1550	1167
Golf	4397	3478	7875	3827	3036	1707	94	96
Hockey	6117	6450	12567	5152	5569	4344	424	55
Invasion	2668	2101	4769	2321	1784	1654	189	82
Multisport	8811	7574	16385	7429	6330	6753	509	641
Netball	4819	21718	26537	3973	19436	12190	906	250
Rugby	25189	5028	30217	22475	4360	12265	576	302
Sportsability	167	67	234	77	51	88	0	60
Tennis	4784	4062	8846	4281	3637	3045	248	94
Grand Total	**105,587**	**73,831**	**179,418**	**91,717**	**63,691**	**66,186**	**5,376**	**3,380**

Dragon Sport Activity Stats by Club

Term	(Multiple Items)

	Values							
Row Labels	**Total Boys**	**Total Girls**	**Total Registrations**	**Boys x5**	**Girls x5**	**Total Sessions**	**Ethnic Background**	**No of Disabled**
Athletics	**11717**	**10633**	**22350**	**9791**	**8780**	**6039**	**533**	**458**
Community clubs	2361	2355	4716	1968	1950	909	112	115
School clubs	9356	8278	17634	7823	6830	5130	421	343
Boccia	**108**	**97**	**205**	**78**	**67**	**69**	**11**	**32**
School clubs	108	97	205	78	67	69	11	32
Cricket	**7902**	**3859**	**11761**	**6929**	**3205**	**4253**	**336**	**143**
Community clubs	2268	745	3013	2025	682	1075	58	52
School clubs	5634	3114	8748	4904	2523	3178	278	91
Football	**28908**	**8764**	**37672**	**25384**	**7436**	**13779**	**1550**	**1167**
Community clubs	8454	1772	10226	7835	1672	3086	509	595
School clubs	20454	6992	27446	17549	5764	10693	1041	572
Golf	**4397**	**3478**	**7875**	**3827**	**3036**	**1707**	**94**	**96**
Community clubs	1081	640	1721	904	580	529	17	7
School clubs	3316	2838	6154	2923	2456	1178	77	89
Hockey	**6117**	**6450**	**12567**	**5152**	**5569**	**4344**	**424**	**55**
Community clubs	1182	1525	2707	992	1351	633	152	2
School clubs	4935	4925	9860	4160	4218	3711	272	53
Invasion	**2668**	**2101**	**4769**	**2321**	**1784**	**1654**	**189**	**82**
Community clubs	397	281	678	350	214	246	31	29
School clubs	2271	1820	4091	1971	1570	1408	158	53
Multisport	**8811**	**7574**	**16385**	**7429**	**6330**	**6753**	**509**	**641**
Community clubs	1744	1398	3142	1307	1106	1220	117	362
School clubs	7067	6176	13243	6122	5224	5533	392	279
Netball	**4819**	**21718**	**26537**	**3973**	**19436**	**12190**	**906**	**250**
Community clubs	86	2969	3055	96	2830	1540	22	5
School clubs	4733	18749	23482	3877	16606	10650	884	245
Rugby	**25189**	**5028**	**30217**	**22475**	**4360**	**12265**	**576**	**302**
Community clubs	11346	1362	12708	11000	1384	5462	75	76
School clubs	13843	3666	17509	11475	2976	6803	501	226
Sportsability	**167**	**67**	**234**	**77**	**51**	**88**	**0**	**60**
Community clubs	121	28	149	31	15	58	0	45
School clubs	46	39	85	46	36	30	0	15
Tennis	**4784**	**4062**	**8846**	**4281**	**3637**	**3045**	**248**	**94**
Community clubs	1251	990	2241	1186	940	725	84	18
School clubs	3533	3072	6605	3095	2697	2320	164	76
Grand Total	**105587**	**73831**	**179418**	**91717**	**63691**	**66186**	**5376**	**3380**

Key Dragon Sport Activity Registrations

Term	(Multiple Items)

Activity	**Total Registrations**
Athletics	22350
Cricket	11761
Football	37672
Golf	7875
Hockey	12567
Netball	26537
Rugby	30217
Tennis	8846
Grand Total	**157,825**

Key Dragon Sport Activity Registrations by Club Type

Term	(Multiple Items)

Registrations	**Club Type**	
Activity	**Community clubs**	**School clubs**
Athletics	4716	17634
Cricket	3013	8748
Football	10226	27446
Golf	1721	6154
Hockey	2707	9860
Netball	3055	23482
Rugby	12708	17509
Tennis	2241	6605
Grand Total	**40387**	**117438**

Key Dragon Sport Activity Sessions

Term	(Multiple Items)

Activity	**Total Sessions**
Athletics	6039
Cricket	4253
Football	13779
Golf	1707
Hockey	4344
Netball	12190
Rugby	12265
Tennis	3045
Grand Total	**57,622**

LA Registrations by Activity

Term	(Multiple Items)

Activity Registrations	**Activity**							
LA	**Athletics**	**Cricket**	**Football**	**Golf**	**Hockey**	**Netball**	**Rugby**	**Tennis**
Anglesey	647	327	1010	42	281	274	281	202
Blaenau Gwent	801	612	1081	0	142	1394	808	49
Bridgend	298	455	1436	197	256	1924	2182	275
Caerphilly	479	443	2098	225	519	1515	2037	290
Cardiff	556	489	3054	42	873	1361	2388	473
Carmarthenshire	1201	264	472	397	751	990	1386	851
Ceredigion	1319	678	1029	265	527	409	935	599
Conwy	997	629	1662	188	175	1118	1029	545
Denbighshire	1008	1254	2798	224	843	1813	786	389
Flintshire	2333	966	2747	319	647	1773	1250	382
Gwynedd	354	120	489	323	419	287	717	34
Merthyr Tydfil	205	214	1224	18	112	765	799	112
Monmouthshire	1225	1323	1264	496	491	1045	1002	742
Neath Port Talbot	731	377	797	33	198	1192	1272	196
Newport	637	465	1175	2590	602	1432	918	456
Pembrokeshire	996	521	2179	472	605	1800	1341	358
Powys	1181	469	1964	295	961	1078	1112	577
Rhondda Cynon Taff	2204	407	1893	304	1271	1800	3507	827
Swansea	2766	356	1662	197	1625	1088	2618	367
Torfaen	344	299	3985	223	91	764	1298	241
Vale of Glamorgan	1072	499	983	158	279	1074	1002	158
Wrexham	996	594	2670	867	899	1641	1549	723
Grand Total	**22350**	**11761**	**37672**	**7875**	**12567**	**26537**	**30217**	**8846**

Dragon Sport Performance Indicators (based on summer term information)

Term	(Multiple Items)

Totals	LA																						
PI	Anglesey	Blaenau Gwent	Bridgend	Caerphilly	Cardiff	Carmarthenshire	Ceredigion	Conwy	Denbighshire	Flintshire	Gwynedd	Merthyr Tydfil	Monmouthshire	Neath Port Talbot	Newport	Pembrokeshire	Powys	Rhondda Cynon Taff	Swansea	Torfaen	Vale of Glamorgan	Wrexham	Grand Total
Number of AOTTs attending DS organiser workshops this term	**0**	**0**	**4**	**0**	**0**	**0**	**3**	**8**	**0**	**0**	**0**	**0**	**15**	**8**	**0**	**10**	**20**	**6**	**78**	**0**	**0**	**0**	**152**
Number of AOTTs attending NGB 'next step' courses this term	**3**	**0**	**5**	**0**	**7**	**0**	**2**	**1**	**4**	**0**	**0**	**0**	**7**	**1**	**0**	**0**	**0**	**0**	**0**	**7**	**6**	**1**	**44**
Number of AOTTS regularly helping Dragon Sport clubs	**53**	**40**	**16**	**12**	**173**	**0**	**136**	**31**	**68**	**115**	**16**	**0**	**44**	**52**	**0**	**23**	**77**	**80**	**216**	**102**	**58**	**0**	**1312**
Clubs - Helpers	29	0	2	8	100	0	31	21	26	59	7	0	35	15	0	10	50	47	127	84	33	0	684
Schools - Helpers	24	40	14	4	73	0	105	10	42	56	9	0	9	37	0	13	27	33	89	18	25	0	628
Number of AOTTS regularly leading Dragon Sport clubs	**52**	**62**	**69**	**83**	**206**	**188**	**123**	**57**	**66**	**111**	**50**	**93**	**35**	**83**	**0**	**40**	**109**	**156**	**233**	**185**	**70**	**71**	**2142**
Clubs - Leaders	39	40	29	47	132	141	58	29	33	78	7	56	20	44	0	20	48	123	134	93	55	28	1254
Schools - Leaders	13	22	40	36	74	47	65	28	33	33	43	37	15	39	0	20	61	33	99	92	15	43	888
Number of DS organiser workshops run this term	**0**	**0**	**5**	**1**	**0**	**1**	**2**	**1**	**0**	**1**	**0**	**0**	**2**	**1**	**1**	**3**	**1**	**2**	**10**	**0**	**0**	**2**	**33**
Number of new community clubs involved in DS this term	**2**	**0**	**5**	**7**	**0**	**0**	**1**	**0**	**2**	**3**	**0**	**0**	**2**	**3**	**0**	**0**	**121**	**1**	**0**	**3**	**3**	**0**	**153**
Number of new DS clubs in schools started this term	**4**	**1**	**36**	**30**	**23**	**30**	**3**	**0**	**11**	**1**	**1**	**0**	**0**	**14**	**0**	**2**	**20**	**0**	**3**	**8**	**0**	**8**	**195**
Number of students (18 years +) attending NGB 'next step' courses this term	**0**	**1**	**2**	**0**	**0**	**0**	**12**	**0**	**4**	**0**	**0**	**0**	**2**	**0**	**0**	**0**	**0**	**0**	**0**	**2**	**0**	**0**	**23**
Number of students (14-18 yrs) regularly helping Dragon Sport clubs	**3**	**29**	**35**	**44**	**0**	**0**	**14**	**11**	**18**	**23**	**0**	**0**	**28**	**14**	**0**	**0**	**10**	**16**	**157**	**17**	**17**	**0**	**436**
Clubs - Helpers	3	15	0	3	0	0	3	3	10	0	0	0	22	2	0	0	6	0	70	4	0	0	141
Schools - Helpers	0	14	35	41	0	0	11	8	8	23	0	0	6	12	0	0	4	16	87	13	17	0	295
Number of students (14-18 yrs) regularly leading Dragon Sport clubs	**1**	**30**	**80**	**21**	**0**	**0**	**12**	**2**	**0**	**8**	**0**	**0**	**21**	**0**	**0**	**0**	**7**	**12**	**19**	**21**	**0**	**15**	**249**
Clubs - Leaders	1	28	0	0	0	0	6	0	0	8	0	0	21	0	0	0	2	2	9	10	0	0	87
Schools - Leaders	0	2	80	21	0	0	6	2	0	0	0	0	0	0	0	0	5	10	10	11	0	15	162
Number of students (14-18yrs) attending DS organiser workshops this term	**0**	**0**	**64**	**0**	**0**	**20**	**17**	**0**	**0**	**30**	**0**	**0**	**29**	**0**	**0**	**0**	**0**	**0**	**47**	**6**	**8**	**33**	**254**
Number of students (14-18yrs) attending NGB 'next step' courses this term	**0**	**17**	**15**	**0**	**0**	**0**	**5**	**10**	**5**	**0**	**0**	**0**	**10**	**0**	**0**	**25**	**0**	**0**	**23**	**2**	**0**	**5**	**117**
Number of students (18 years +) attending DS organiser workshops this term	**0**	**0**	**0**	**0**	**0**	**0**	**1**	**0**	**0**	**0**	**0**	**0**	**5**	**0**	**0**	**0**	**0**	**0**	**61**	**0**	**0**	**1**	**68**
Number of students (18 years +) regularly helping Dragon Sport clubs	**13**	**2**	**13**	**14**	**132**	**0**	**28**	**14**	**50**	**0**	**3**	**0**	**21**	**10**	**0**	**0**	**1**	**43**	**216**	**29**	**0**	**0**	**589**
Clubs - Helpers	4	0	3	6	29	0	8	8	25	0	0	0	15	0	0	0	0	3	121	13	0	0	235
Schools - Helpers	9	2	10	8	103	0	20	6	25	0	3	0	6	10	0	0	1	40	95	16	0	0	354
Number of students (18 years +) regularly leading Dragon Sport clubs	**7**	**3**	**21**	**8**	**28**	**0**	**30**	**7**	**5**	**6**	**5**	**0**	**23**	**1**	**0**	**0**	**0**	**62**	**30**	**29**	**0**	**0**	**265**
Clubs - Leaders	6	2	7	5	6	0	13	4	5	2	0	0	16	0	0	0	0	2	24	13	0	0	105
Schools - Leaders	1	1	14	3	22	0	17	3	0	4	5	0	7	1	0	0	0	60	6	16	0	0	160
Number of teachers attending DS organiser workshops this term	**0**	**0**	**0**	**20**	**0**	**0**	**3**	**1**	**0**	**0**	**0**	**0**	**16**	**0**	**0**	**5**	**0**	**18**	**12**	**0**	**0**	**0**	**75**
Number of teachers attending NGB 'next step' courses this term	**8**	**0**	**10**	**3**	**34**	**0**	**1**	**0**	**0**	**0**	**0**	**0**	**6**	**64**	**0**	**0**	**45**	**52**	**0**	**0**	**0**	**6**	**229**
Number of teachers regularly helping Dragon Sport clubs	**17**	**0**	**12**	**19**	**41**	**0**	**70**	**4**	**47**	**11**	**18**	**0**	**79**	**11**	**0**	**0**	**6**	**37**	**129**	**27**	**0**	**0**	**528**
Clubs - Helpers	1	0	0	0	0	0	3	0	15	0	0	0	44	0	0	0	2	1	38	0	0	0	104
Schools - Helpers	16	0	12	19	41	0	67	4	32	11	18	0	35	11	0	0	4	36	91	27	0	0	424
Number of teachers regularly leading Dragon Sport clubs	**54**	**52**	**81**	**115**	**227**	**158**	**92**	**55**	**98**	**117**	**60**	**66**	**78**	**135**	**0**	**94**	**156**	**264**	**274**	**50**	**120**	**140**	**2486**
Clubs - Leaders	0	0	0	0	0	0	3	0	12	6	0	0	39	1	0	0	4	3	22	1	2	0	93
Schools - Leaders	54	52	81	115	227	158	89	55	86	111	60	66	39	134	0	94	152	261	252	49	118	140	2393
Total number of community clubs still involved in DS	**16**	**15**	**13**	**14**	**43**	**58**	**60**	**34**	**29**	**44**	**38**	**21**	**30**	**26**	**6**	**36**	**24**	**51**	**147**	**48**	**35**	**28**	**816**
Total number of DS clubs still running in schools	**96**	**75**	**182**	**214**	**364**	**338**	**175**	**227**	**130**	**283**	**88**	**125**	**108**	**174**	**0**	**215**	**83**	**315**	**224**	**81**	**125**	**189**	**3811**
Total number of primary/junior/special schools schools in your Local Authority	**50**	**29**	**50**	**68**	**100**	**112**	**64**	**56**	**52**	**67**	**103**	**24**	**33**	**65**	**41**	**63**	**100**	**104**	**86**	**30**	**47**	**57**	**1401**
Total number of schools still involved in Dragon Sport	**49**	**29**	**48**	**65**	**90**	**108**	**64**	**56**	**52**	**67**	**88**	**24**	**33**	**64**	**41**	**62**	**97**	**104**	**85**	**29**	**46**	**57**	**1358**
Grand Total	**428**	**385**	**766**	**738**	**1468**	**1013**	**918**	**575**	**641**	**887**	**470**	**353**	**627**	**726**	**89**	**578**	**877**	**1323**	**2050**	**676**	**535**	**613**	**16736**

KPI																							
Total AOTTS / TEACHERS / STUDENTS LEADING DRAGON SPORT SESSIONS	**114**	**147**	**251**	**227**	**461**	**257**	**121**	**169**	**242**	**115**	**159**	**157**	**219**	**0**	**134**	**272**	**556**	**285**	**190**	**226**	**346**	**494**	**5142**
TOTAL DRAGON SPORT CLUBS (School + community)	**112**	**90**	**195**	**228**	**407**	**235**	**261**	**159**	**327**	**126**	**146**	**138**	**200**	**6**	**251**	**107**	**371**	**129**	**160**	**217**	**396**	**366**	**4627**

Annual Dragon Registrations & Sessions

Academic Year	Boys	Girls	Total	Sessions
2000/01	6397	6110	12,507	2,244
2001/02	21,465	20,157	41,622	12,816
2002/03	36,766	36,671	73,437	23,472
2003/04	36,766	36,671	73,437	28,613
2004/05	52,881	46,704	99,585	35,548
2005/06	54,414	46,588	101,002	35,669
2006/07	65,667	52,866	118,533	37,142
2007/08	85,737	63,884	149,621	53,876
2008/09	99,125	71,348	170,473	60,855
2009/10	105,587	73,831	179,418	66,186